**SCHEME: G** 



## MAHARASHTRA STATE BOARD OF TECHNICAL EDUCATION, MUMBAI

## TEACHING AND EXAMINATION SCHEME FOR POST S.S.C. DIPLOMA COURSES

**COURSE NAME: CIVIL ENGINEERING GROUP** 

**COURSE CODE: CE/CS/CR/CV** 

DURATION OF COURSE: 6 SEMESTERS for CE/CS/CR (8 SEMESTERS for CV) WITH EFFECT FROM 2012-13

SEMESTER: FOURTH DURATION: 16 WEEKS

**PATTERN: FULL TIME - SEMESTER** 

111	TERM . FOLD TIME - SEME		SCHEWE. G													
				TEACHING		EXAMINATION SCHEME										
SR. NO	SUBJECT TITLE	Abbrevi ation	SUB CODE	SUB SCHEME PA		SCHEWIE	PAPER	ТН	(1)	PR	(4)	OR	(8)	TW	(9)	SW (17400)
110		ation	CODE	TH	TU	PR	HRS.	Max	Min	Max	Min	Max	Min	Max	Min	(17400)
1	Environmental Studies \$			01		02	01	50#*	20					25@	10	
2	Advanced Surveying			03		04	03	100	40	50#	20			50@	20	
3	Transportation Engineering			04			03	100	40							
4	Theory of Structures			03			03	100	40							50
5	Hydraulics			03		02	03	100	40	25#	10			25@	10	30
6	Geo Technical Engineering			03		02	03	100	40					25@	10	
7	Computer Aided Drawing					04								50@	10	
8	Professional Practices-II					03								50@	20	
	Total					17		550		75				225		50

Student Contact Hours Per Week: 34 Hrs.

THEORY AND PRACTICAL PERIODS OF 60 MINUTES EACH.

Total Marks: 900

@ - Internal Assessment, # - External Assessment, No Theory Examination, \$ - Common to all branches, \*# - Online Theory Examination.

Abbreviations: TH-Theory, TU-Tutorial, PR-Practical, OR-Oral, TW-Term Work, SW-Sessional Work

> Conduct two class tests each of 25 marks for each theory subject. Sum of the total test marks of all subjects is to be converted out of 50 marks as sessional work (SW).

1

- > Progressive evaluation is to be done by subject teacher as per the prevailing curriculum implementation and assessment norms.
- Code number for TH, PR, OR and TW are to be given as suffix 1, 4, 8, 9 respectively to the subject code.

Course Name: All Branches of Diploma in Engineering & Technology

Course Code: AE/CE/CH/CM/CO/CR/CS/CW/DE/EE/EP/IF/EJ/EN/ET/EV/EX/IC/IE/IS/

ME/MU/PG/PT/PS/CD/CV/ED/EI/FE/IU/MH/MI/DC/TC/TX

**Semester**: Fourth

**Subject Title: Environmental Studies** 

**Subject Code:** 

### **Teaching and Examination Scheme:**

Teaching Scheme			<b>Examination Scheme</b>							
TH	TU	PR	PAPER HRS	TH	PR	OR	TW	TOTAL		
01		02	01	50#*		1	25@	75		

## **#\* Online Theory Examination**

#### NOTE:

- > Two tests each of 25 marks to be conducted as per the schedule given by MSBTE.
- > Total of tests marks for all theory subjects are to be converted out of 50 and to be entered in mark sheet under the head Sessional Work (SW).

#### Rationale:

Environment essentially comprises of our living ambience, which gives us the zest and verve in all our activities. The turn of the twentieth century saw the gradual onset of its degradation by our callous deeds without any concern for the well being of our surrounding we are today facing a grave environmental crisis. The unceasing industrial growth and economic development of the last 300 years or so have resulted in huge ecological problems such as overexploitation of natural resources, degraded land, disappearing forests, endangered species, dangerous toxins, global warming etc.

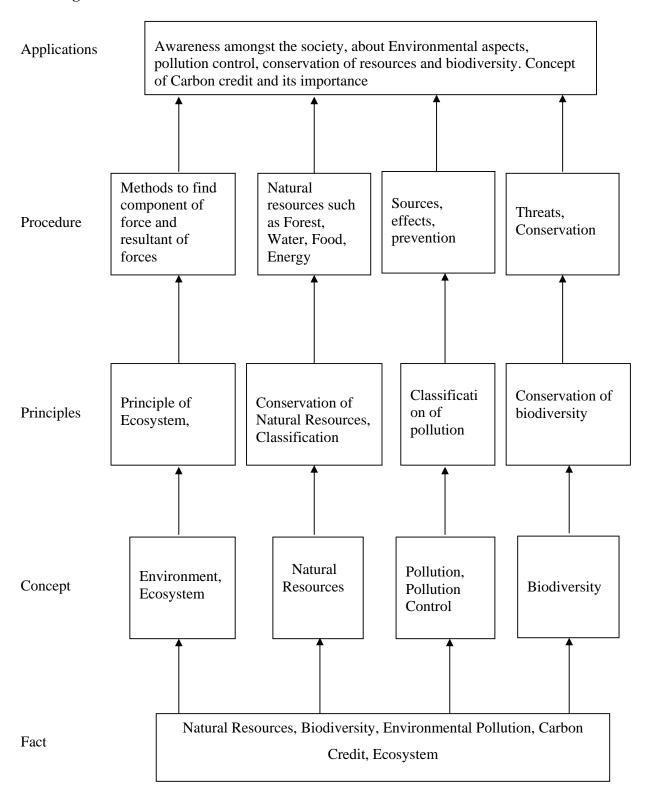
It is therefore necessary to study environmental issues to realize how human activities affect the environment and what could be possible remedies or precautions which need to be taken to protect the environment.

The curriculum covers the aspects about environment such as Environment and Ecology, Environmental impacts on human activities, Water resources and water quality, Mineral resources and mining, Forests, etc.

#### **General Objectives:** The student will be able to,

- 1. Understand importance of environment
- 2. Know key issues about environment
- 3. Understands the reasons for environment degradation
- 4. Know aspects about improvement methods
- 5. Know initiatives taken by the world bodies to restrict and reduce degradation

## **Learning Structure:**



# Theory:

Topic and Contents	Hours	Marks
Topic 1: Nature of Environmental Studies	110415	1,141119
<ul> <li>Specific Objectives:</li> <li>Define the terms related to Environmental Studies</li> <li>State importance of awareness about environment in general public</li> <li>Contents:         <ul> <li>Definition, Scope and Importance of the environmental studies</li> <li>Importance of the studies irrespective of course</li> <li>Need for creating public awareness about environmental issues</li> </ul> </li> </ul>	01	04
Topic 2: Natural Resources and Associated Problems  Specific Objectives:  Define natural resources and identify problems associated with them  Identify uses and their overexploitation Identify alternate resources and their importance for environment Contents:  2.1 Renewable and Non renewable resources  Definition Associated problems  2.2 Forest Resources  General description of forest resources Functions and benefits of forest resources Effects on environment due to deforestation, Timber extraction, Building of dams, waterways etc.  2.3 Water Resources  Hydrosphere: Different sources of water  Use and overexploitation of surface and ground water  Effect of floods, draught, dams etc. on water resources and community  2.4 Mineral Resources:  Categories of mineral resources Basics of mining activities Mine safety Effect of mining on environment  2.5 Food Resources:  Food for all Effects of modern agriculture World food problem	04	10
Topic 3. Ecosystems	01	04
Topic 4. Biodiversity and Its Conservation <ul> <li>Definition of Biodiversity</li> <li>Levels of biodiversity</li> </ul>	02	06

<ul> <li>Value of biodiversity</li> <li>Threats to biodiversity</li> <li>Conservation of biodiversity</li> </ul> Topic 5. Environmental Pollution <ul> <li>Definition</li> <li>Air pollution: Definition, Classification, sources, effects, prevention</li> <li>Water Pollution: Definition, Classification, sources, effects, prevention</li> <li>Soil Pollution: Definition, sources, effects, prevention</li> <li>Noise Pollution: Definition, sources, effects, prevention</li> </ul> Topic 6. Social Issues and Environment <ul> <li>Concept of development, sustainable development</li> <li>Water conservation, Watershed management, Rain water harvesting: Definition, Methods and Benefits</li> <li>Climate Change, Global warming, Acid rain, Ozone Layer Depletion, Nuclear Accidents and Holocaust: Basic concepts and their effect on climate</li> <li>Concept of Carbon Credits and its advantages</li> </ul>
<ul> <li>Conservation of biodiversity</li> <li>Topic 5. Environmental Pollution         <ul> <li>Definition</li> <li>Air pollution: Definition, Classification, sources, effects, prevention</li> <li>Water Pollution: Definition, Classification, sources, effects, prevention</li> <li>Soil Pollution: Definition, sources, effects, prevention</li> <li>Noise Pollution: Definition, sources, effects, prevention</li> </ul> </li> <li>Topic 6. Social Issues and Environment         <ul> <li>Concept of development, sustainable development</li> <li>Water conservation, Watershed management, Rain water harvesting: Definition, Methods and Benefits</li> <li>Climate Change, Global warming, Acid rain, Ozone Layer Depletion, Nuclear Accidents and Holocaust: Basic concepts and their effect on climate</li> </ul> </li> </ul>
Topic 5. Environmental Pollution      Definition     Air pollution: Definition, Classification, sources, effects, prevention     Water Pollution: Definition, Classification, sources, effects, prevention     Soil Pollution: Definition, sources, effects, prevention     Noise Pollution: Definition, sources, effects, prevention     Noise Pollution: Definition, sources, effects, prevention  Topic 6. Social Issues and Environment     Concept of development, sustainable development     Water conservation, Watershed management, Rain water harvesting: Definition, Methods and Benefits     Climate Change, Global warming, Acid rain, Ozone Layer Depletion, Nuclear Accidents and Holocaust: Basic concepts and their effect on climate
<ul> <li>Definition</li> <li>Air pollution: Definition, Classification, sources, effects, prevention</li> <li>Water Pollution: Definition, Classification, sources, effects, prevention</li> <li>Soil Pollution: Definition, sources, effects, prevention</li> <li>Noise Pollution: Definition, sources, effects, prevention</li> <li>Topic 6. Social Issues and Environment         <ul> <li>Concept of development, sustainable development</li> <li>Water conservation, Watershed management, Rain water harvesting: Definition, Methods and Benefits</li> <li>Climate Change, Global warming, Acid rain, Ozone Layer Depletion, Nuclear Accidents and Holocaust: Basic concepts and their effect on climate</li> </ul> </li> </ul>
<ul> <li>Air pollution: Definition, Classification, sources, effects, prevention</li> <li>Water Pollution: Definition, Classification, sources, effects, prevention</li> <li>Soil Pollution: Definition, sources, effects, prevention</li> <li>Noise Pollution: Definition, sources, effects, prevention</li> <li>Topic 6. Social Issues and Environment</li> <li>Concept of development, sustainable development</li> <li>Water conservation, Watershed management, Rain water harvesting: Definition, Methods and Benefits</li> <li>Climate Change, Global warming, Acid rain, Ozone Layer Depletion, Nuclear Accidents and Holocaust: Basic concepts and their effect on climate</li> </ul>
prevention  Water Pollution: Definition, Classification, sources, effects, prevention  Soil Pollution: Definition, sources, effects, prevention  Noise Pollution: Definition, sources, effects, prevention  Topic 6. Social Issues and Environment  Concept of development, sustainable development  Water conservation, Watershed management, Rain water harvesting: Definition, Methods and Benefits  Climate Change, Global warming, Acid rain, Ozone Layer Depletion, Nuclear Accidents and Holocaust: Basic concepts and their effect on climate
<ul> <li>Water Pollution: Definition, Classification, sources, effects, prevention</li> <li>Soil Pollution: Definition, sources, effects, prevention</li> <li>Noise Pollution: Definition, sources, effects, prevention</li> <li>Topic 6. Social Issues and Environment</li> <li>Concept of development, sustainable development</li> <li>Water conservation, Watershed management, Rain water harvesting: Definition, Methods and Benefits</li> <li>Climate Change, Global warming, Acid rain, Ozone Layer Depletion, Nuclear Accidents and Holocaust: Basic concepts and their effect on climate</li> </ul>
<ul> <li>Water Pollution: Definition, Classification, sources, effects, prevention</li> <li>Soil Pollution: Definition, sources, effects, prevention</li> <li>Noise Pollution: Definition, sources, effects, prevention</li> <li>Topic 6. Social Issues and Environment</li> <li>Concept of development, sustainable development</li> <li>Water conservation, Watershed management, Rain water harvesting: Definition, Methods and Benefits</li> <li>Climate Change, Global warming, Acid rain, Ozone Layer Depletion, Nuclear Accidents and Holocaust: Basic concepts and their effect on climate</li> </ul>
<ul> <li>Soil Pollution: Definition, sources, effects, prevention</li> <li>Noise Pollution: Definition, sources, effects, prevention</li> <li>Topic 6. Social Issues and Environment</li> <li>Concept of development, sustainable development</li> <li>Water conservation, Watershed management, Rain water harvesting: Definition, Methods and Benefits</li> <li>Climate Change, Global warming, Acid rain, Ozone Layer Depletion, Nuclear Accidents and Holocaust: Basic concepts and their effect on climate</li> </ul>
<ul> <li>Noise Pollution: Definition, sources, effects, prevention</li> <li>Topic 6. Social Issues and Environment</li> <li>Concept of development, sustainable development</li> <li>Water conservation, Watershed management, Rain water harvesting: Definition, Methods and Benefits</li> <li>Climate Change, Global warming, Acid rain, Ozone Layer Depletion, Nuclear Accidents and Holocaust: Basic concepts and their effect on climate</li> </ul>
Topic 6. Social Issues and Environment
<ul> <li>Concept of development, sustainable development</li> <li>Water conservation, Watershed management, Rain water harvesting: Definition, Methods and Benefits</li> <li>Climate Change, Global warming, Acid rain, Ozone Layer Depletion, Nuclear Accidents and Holocaust: Basic concepts and their effect on climate</li> </ul>
<ul> <li>Water conservation, Watershed management, Rain water harvesting: Definition, Methods and Benefits</li> <li>Climate Change, Global warming, Acid rain, Ozone Layer Depletion, Nuclear Accidents and Holocaust: Basic concepts and their effect on climate</li> </ul>
harvesting: Definition, Methods and Benefits  • Climate Change, Global warming, Acid rain, Ozone Layer Depletion, Nuclear Accidents and Holocaust: Basic concepts and their effect on climate
Climate Change, Global warming, Acid rain, Ozone Layer Depletion, Nuclear Accidents and Holocaust: Basic concepts and their effect on climate
Climate Change, Global warming, Acid rain, Ozone Layer     Depletion, Nuclear Accidents and Holocaust: Basic concepts     and their effect on climate
and their effect on climate
11110 1111011
Concept of Carbon Credits and its advantages
- Concept of Carbon Creates and its advantages
Topic 7. Environmental Protection
Brief description of the following acts and their provisions:
Environmental Protection Act
Air (Prevention and Control of Pollution) Act
Water (Prevention and Control of Pollution) Act
• Wildlife Protection Act
Forest Conservation Act
Population Growth: Aspects, importance and effect on
environment
Human Health and Human Rights
Total 16 50

#### **Practical:**

## Skills to be developed:

## **Intellectual Skills:**

- 1. Collection of information, data
- 2. Analysis of data
- 3. Report writing

## **Motor Skills:**

- 1. Presentation Skills
- 2. Use of multi media

## **List of Projects:**

**Note:** Any one project of the following:

- 1. Visit to a local area to document environmental assets such as river / forest / grassland / hill / mountain
- 2. Visit to a local polluted site: Urban/Rural/Industrial/Agricultural
- 3. Study of common plants, insects, birds

4. Study of simple ecosystems of ponds, river, hill slopes etc

Prepare a project report on the findings of the visit illustrating environment related facts, analysis and conclusion. Also suggest remedies to improve environment.

# **Learning Resources:** Books:

Sr. No.	Author	Title	Publisher	
01	Anindita Basak	Environmental Studies	Pearson Education	
02	R. Rajgopalan	Environmental Studies from Crises to Cure	Oxford University Press	
03	Dr. R. J. Ranjit Daniels, Dr. Jagdish Krishnaswamy	Environmental Studies	Wiley India	

**Course Name : Civil Engineering Group** 

**Course Code:** CE/CR/CS/CV

**Semester**: Fourth

**Subject Title: Advanced Surveying** 

**Subject Code:** 

**Teaching and Examination Scheme:** 

Teaching Scheme					Examinati	on Scheme		
TH	TU	PR	PAPER HRS	TH	PR	OR	TW	TOTAL
03		04	03	100	50#		50@	200

#### **NOTE:**

- > Two tests each of 25 marks to be conducted as per the schedule given by MSBTE.
- > Total of tests marks for all theory subjects are to be converted out of 50 and to be entered in mark sheet under the head Sessional Work. (SW)

#### **Rationale:**

In search of precision and accuracy surveyor has to use more precise instruments like transit theodolite, micro optic theodolite, digital theodolite, total station and digital planimeter. Being a versatile instrument theodolite can be used more precisely for all civil engineering survey works. After studying theodolite survey student will able to precisely measure horizontal and vertical angles and calculate coordinates of various stations. After studying components of curve students will able to set the curve.

After studying Tacheometry student will able to find horizontal distances and elevations of various stations. After studying contouring student will able to prepare and interpret contour map.

With the use of planimeter student will able to calculate area of contour and volume occupied. It is intended to abreast with new technology for which study and use of Total station becomes inevitable.

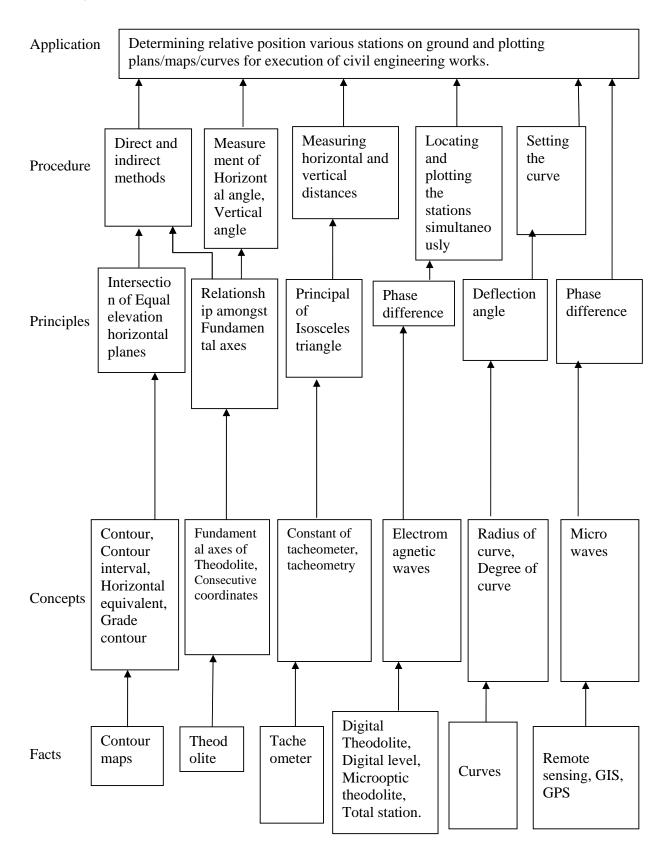
Geographical Information System (GIS) is rapidly used in technological field which intend to assess real-world problems. GIS backed by modern computers allow us to benefit from visual power of maps. It is the time demand to nurture civil engineers with latest surveying technology.

## **General objectives**

#### Students will be able to:

- Understand handling and use of various survey instruments for field observations.
- Understand linear and angular measurements
- Select suitable instruments and appropriate method of survey.
- Understand the preparation of maps from the field observations.
- Interprete survey maps.

## **Learning Structure:**



## **Theory:**

Topic and Contents	Hours	Marks
Topic 1. Contouring		
Specific objectives:		
> State the meaning of contour, contour interval and horizontal equivalent.		
Carry out contouring by direct and indirect method		
➤ Interpret features of ground from contour map		
Contents:		
<ul> <li>Concept of contour, contour interval and horizontal equivalent.</li> </ul>		
Factors affecting contour interval, Characteristics of contours,	06	14
Interpretation of ground features from contour map, Uses of contour		
map.		
<ul> <li>Methods of contouring, Direct method and Indirect method (block</li> </ul>		
contouring, Longitudinal and cross sectioning) Interpolation of		
contour and its methods,		
<ul> <li>Concept of grade contour, Establishing grade contour on ground,</li> </ul>		
Locating grade contour on contour map.		
Topic 2. Area and Volume Measurement		
Specific objectives:		
Measure the area of plans/maps.		
Compute the volume		
Contents:		
Instruments used for measuring the area- Polar Planimeter and Digital	04	10
Planimeter. Polar Planimeter- Component parts and procedure of		10
measurement of area. Simple numerical problems.		
Digital planimeter- Component parts and procedure of measurement.		
Computation of volume from contour maps by Trapezoidal and		
Priszmoidal formulae, Simple numerical problems.		
Topic 3. Theodolite Survey		
Specific objectives:		
Use the theodolite for measurement of horizontal angle, deflection angle,		
magnetic bearing and vertical angle		
Carry out theodolite traversing		
Carry out calculations for Gale's traverse table.		
curry out calculations for dute 5 theverse more.		
3.1(06)		
Types of theodolite, uses of theodolite, Component parts of transit		
theodolite and their functions, Reading the vernier of transit thedolite,		
Technical terms- Swinging, Transiting, Face left, Face right, Fundamental		
axes of transit theodolite and their relationship	12	24
3.2(08)	1.2	21
Temporary adjustment of transit theodolite, Measurement of horizontal		
angle- Direct and Repetition method, Errors eleminated by method of		
repetition, Measurement of magnetic bearing of a line, Prolonging and		
ranging a line, Measurement of deflection angle, Measurement of vertical		
Angle. Permanent adjustment of transit theodolite (only relationship of		
different axes of theodolite)		
3.3(10)		
Thedolite traversing by included angle method and deflection angle		
method. Check in open and closed traverse, Calculations of bearing		
from angles, Traverse computation-Latitude, Departure, Consecutive		
from angres, fraverse comparation-Lantade, Departure, Consecutive	ļ	l .

	1	
cordinates, Independent cordinates, Balancing traverse by Bowditch's rule and Transit rule, Gale's table calculations, Simple numerical		
problems		
Topic 4. Tacheometry		
Specific objectives:		
Use tacheometer to find horizontal and vertical distances		
Carry out contour survey by tacheometer		
Contents:		
Meaning of tacheometer and tacheometry, Principle of tacheometry,  The state of the state o	0.6	10
Essential requirement of tacheometer. Tacheometric formula for	06	12
horizontal distance with telescope horizontal and staff vertical, Field		
method for determining constants of tacheometer, Determining		
horizontal and vertical distances with tacheometer by fixed hair method and staff held vertical, Limitation of tacheometry Simple numerical		
problems.		
*		
Contouring by tacheometer-Method and specific use.  Tonio 5 Modern Survey Instrument		
Topic 5. Modern Survey Instrument Specific objectives:		
<ul> <li>Use the microoptic theodolite for measurement of horizontal and vertical</li> </ul>		
angle		
<ul> <li>Use the digital theodolite for measurement of horizontal and vertical</li> </ul>		
angle		
<ul> <li>Use the digital level for finding and recording reduced level.</li> </ul>		
➤ Use the total station for surveying work		
Contents:		
5.1(10)		
Component parts and procedure to set and use microoptic theodolite for	10	20
measurement of horizontal and vertical angle, Component parts and	10	20
procedure to set and use digital theodolite for measurement of horizontal		
and vertical angle, Component parts and procedure to set and use digital		
level or finding and recording reduced level.		
5.2(10)		
Component parts of total station, Minimum inventory required, Set up of		
total station, Setting a back sight, Azimuth mark, Measurement with		
total station, General setting required for all stations, Field book		
recording, Radial shooting, Survey station description by codes,		
Instrument station entry, Data retrieval, Field generated graphics, Lay		
out using Total station.		
Topic 6. Curves Specific objectives:		
Specific objectives:  List components of simple circular curve		
<ul> <li>Set simple circular curve</li> <li>Set simple circular curve by offsets from long chord and Rankine's</li> </ul>		
deflection angle method		
Contents:	06	12
Necessity of curve, Classification of curve, Notation of simple circular		
curve, Designation of curve		
<ul> <li>Setting simple circular curve by offsets from long chord and Rankine's</li> </ul>		
deflection angle method, Simple numerical problems.		
Topic 7. Remote sensing and GIS		
Specific objectives:	04	08
Describe remote sensing process		
➤ Identify the components of GIS		

State applications of GPS		
Contents:	i	
<ul> <li>Definition of remote sensing, Concept of remote sensing, Types of remote sensing system-Passive system, Active system, Distance of remote sensing, Remote sensing data, Remote sensing processs, Application of remote sensing, Advantages of remote sensing, Limitations of remote sensing</li> <li>Definition of GIS, Key components of GIS, Application of GIS in Land information, Environmental field.</li> <li>Introduction to GPS, Application of GPS in civil engineering.</li> </ul>		
Total	48	100

#### **Practicals:**

Skills to be developed:

#### **Instructions: Intellectual Skills:**

- Understand different instruments for linear measurement and leveling.
- Understand the method of taking observations with the survey instruments.
- Understand specific use of various types of survey instruments.
- Identify the errors of the survey instruments.

#### **Motor Skills:**

- Measure distances, Bearings and finding Reduced Levels with various survey instruments.
- Recording of survey field data collected in Field Book and Leveling Book.
- Prepare drawing (plans/maps) using survey data.
- Reading and Interpretation of drawing (plans/maps).

## **List of Practicals:**

- Group size for survey practical shall be about five students.
- Each teaching staff shall handle maximum two groups.
- Students shall record the observations in Field Book at field itself.
- One full day per project is required for project survey work.
- Drawing and plotting should be considered as a part of practical.
- Term work shall consists of record of all practicals and projects in field book and drawing sheets for the given projects.
  - 1. Carry out Block contouring of plot 30 m x 30 m with each block 5mx5m
  - 2. Locate a contour on a field by direct contouring method.
  - 3. To find area of given contour map with polar planimeter and digital planimeter
- 4. Understanding different components of transit theodolite, Temporary adjustment and reading the vernier and recording it.
- 5. Measurement of horizontal angle by transit theodolite (direct method)
- 6. Measurement of horizontal angle by transit theodolite (repetition method)
- 7. Measurement of magnetic bearing by transit theodolite
- 8. Measurement of deflection angle by transit theodolite
- 9. Measurement of vertical angle by transit theodolite
- 10. Find constants of tacheometer
- 11. To find horizontal distance and elevation of given object with tacheometer

- 12. Measure horizontal and vertical angle with micro-optic theodolite
- 13. Measure horizontal and vertical angle with digital theodolite
- 14. Use total station for measuring horizontal angle, vertical angle, horizontal distance, sloping distance, vertical distance.
- 15. Layout with total station
- 16. Setting curve by offset from long chord method
- 17. Setting curve by Rankine's deflection angle method

## **Mini Projects:**

- 1. Carry out Block contouring project for a plot 100mx120m with a block size 10mx10m plot the contours on imperial drawing sheet.
- 2. Theodolite survey for a closed traverse (5-6) sides and locating the details of buildings. Plotting the Gale's table and traverse on A1 size imperial drawing sheet.
- 3. Carry out block contouring using total station for a plot of 100x120 meter with block size of 5 m x5m on sloping ground and locate the building layout up to 100 square meter on site. Prepare the contour map and centre line plan on A-1 size imperial sheet.

## **Learning Resources:**

#### 1. Books:

Sr. No.	Title	Author	Publisher
1	Surveying and Leveling- 38 th edition.	N.N. Basak	Tata McGraw Hill
2	Surveying- Volume-I, II Third Edition	S.K. Duggal	Tata McGraw Hill
3	Surveying and Leveling-1,II	T.P. Kanetkar and Kulkarni	Pune Vidyarthi Grigh Prakashan
4	Surveying and Leveling-1	Dr. B.C. Punmia	Laxmi Publication
5	Surveying and Leveling	R. Subramanian	Oxford university press
6	Advance Surveying	Satheesh Gopi, N. Madhu	Pearson
7	Remote sensing and GIS	Basudeo Bhatta	Oxford university press
8	Surveying,( seventh edition)	Arthur Bannister	Pearson

**Course Name : Civil Engineering Group** 

Course Code: CE/CS/CR/CV

**Semester**: Fourth

**Subject Title: Transportation Engineering** 

**Subject Code:** 

**Teaching and Examination Scheme:** 

Teaching Scheme			Examination Scheme						
TH	TU	PR	PAPER HRS	TH	PR	OR	TW	TOTAL	
04			03	100				100	

#### NOTE:

- > Two tests each of 25 marks to be conducted as per the schedule given by MSBTE.
- > Total of tests marks for all theory subjects are to be converted out of 50 and to be entered in mark sheet under the head Sessional Work. (SW)

### **Rationale:**

This subject caters to the need of technician engaged in the investigation, planning, construction and maintenance of railway, bridges, tunnels, airways and waterways. In Practical field, each component of transportation is a specialized branch of engineering.

This subject aims at basic knowledge about railway, bridges, tunnels, airport engineering and docks and harbour engineering in respect of their various types, materials used, functions of component parts, methods of construction, planning principles, aspects of supervision and maintenance.

Topic of railway engineering will be useful to understand the components of permanent way with their function, different types of rails and rail gauges. The topic of track geometry and yards will be useful to plan for station and yard layout. The topic on maintenance will be useful in the supervision of railway track.

Content on bridge engineering will be useful to understand different types and components of bridges with their functions. The content in topic site investigation will be useful while taking decision about site selection for a bridge.

Topic on tunnel engineering will be useful to understand different cross-sections of tunnel and methods of tunnellining. Contents on investigation will be useful for transferring the centre line of tunnel during construction.

Topic on Airport engineering and Docks and harbour engineering will be useful to understand different terms and used in these fields.

Thus all modes of transportation are useful in the development of a nation and improving over all standards in Agricultural, medical, industrial, educational and social fields.

## **General Objectives:**

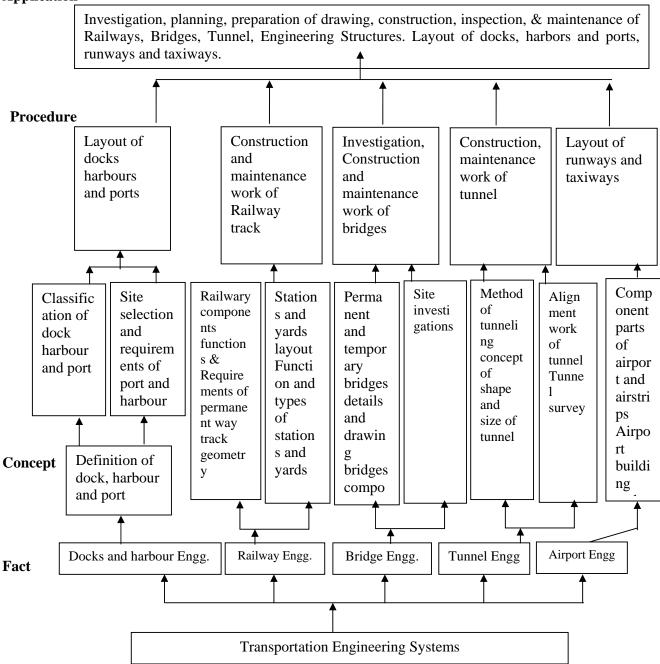
Student will be able to-

- 1. Know component parts of railway, bridges, tunnels, airport and dock and harbour engineering
- 2. Understand methods of survey and investigation of alignment of railway, bridges and tunnels.

3. Organize, supervise and coordinate the construction activities related to railway, bridges and tunnels

# **Learning Structure:**

## **Application**



## Theory:

Topic and Contents	Hours	Marks
Topic 1. Overview of Transportation Engineering		
Specific objectives:		
List various modes of transportation system with their merits and		
demerits		
State importance of cross drainage works		
	02	04
Contents:		
Role of transportation in the development of nation		
Modes of transportation system - roads, railway, airways,		
waterways, Importance of each mode, comparison and their relative merits and demerits.		
<ul> <li>Necessity of Cross drainage works for railways.</li> <li>Topic 2. Railway Engineering</li> </ul>		
Topic 2. Kanway Engineering		
Specific objectives:		
List zones of Indian Railway and rail gauges.		
<ul><li>State component parts of permanent way with their functions types,</li></ul>		
merits and demerits.		
Calculate the superelevation and cant deficiency.		
Draw different track junctions and station yards		
Contents:		
2.1 Alignment and Gauges and Permanent ways12		
<ul> <li>Classification of Indian Railways, zones of Indian Railway.</li> </ul>		
Alignment- Factors governing rail alignment.		
Rail Gauges – types, factors affecting selection of gauge. Rail track		
cross sections – standard cross section of BG and M.G Single and		
double line in cutting and embankment.		
Permanent ways		
Ideal requirement, component parts.		
Rails - function and its types. Rail Joints - requirements, types, Creep	22	32
of rail, causes and prevention of creep. Sleepers - functions and		
Requirement, types - wooden, metal, concrete sleepers and their		
suitability, sleeper density Ballast - function and different types with		
their properties, relative merits and demerits. Rail fixtures and		
fastenings - fish plate, bearing plates, spikes, bolts, keys, anchors and		
anti creepers.		
2.2 Dailyyay Track Coometries and Dromating of Tracks 14		
2.2 Railway Track Geometrics and Branching of Tracks14		
• Coning of wheels, tilting of rails, Gradient and its types, Super elevation limits of Super elevation on curves, cant deficiency negative		
cant, grade compensation on curves		
<ul> <li>Branching of Tracks</li> </ul>		
Definition of point and crossing, a simple split switch turnout		
consisting of points and crossing lines. Sketch showing different		
components, their functions and working. Line sketches of track		
junctions-crossovers, scissor cross over, diamond crossing, triangle.		
Inspection of points and crossings.		
2.3 Station and Yards and Track Maintenance06		

Site selection for railway stations, Requirements of railway station, Types of stations (way side, crossing, junction and terminal)		
terminal) Station yards, types of station yard, Passenger yards,good		
yard Locomotive yard – its requirements, water column,		
Marshalling yard – its types		
Track Maintenance		
Necessity, types, Tools required and their function,		
orgnisation, duties of permanent way inspector, gang mate		
key man.		
Topic 3. Bridge Engineering		
Specific objectives:		
<ul> <li>Define different terminologies related to bridge engineering</li> </ul>		
<ul> <li>State functions of component parts of bridge</li> </ul>		
<ul> <li>Draw sketches of temporary and permanent bridges</li> </ul>		
Draw sketches of temporary and permanent oriages		
Contents:		
3.1 Site selection and investigation06		
Factors affecting selection of site of a bridge. Bridge alignment		
Collection of design data, Classification of bridges according to		
function, material, span, size, alignment, position of HFL.		
3.2 Component parts of bridge		
Plan and sectional elevation of bridge showing component parts of,		
substructure and super structure.		
Different terminology such as effective span, clear span, economical		
span, waterway, afflux, scour, HFL, freeboard, etc.	20	28
Foundation – function, types. Piers-function, requirements, types.		
Abutment – function, types. Wing walls – functions and types.		
Bearing – functions, types of bearing for RCC and steel bridges.		
Approaches –in cutting and embankment.		
Bridge flooring- open and solid floors.		
3.3 Permanent and Temporary Bridges and Maintenance of Bridge06		
Permanent Bridges - Sketches and description in brief of culverts,		
causeways, masonry, arch, steel, movable steel bridges, RCC girder		
bridge, prestressed girder bridge, cantilever, suspension bridge.		
Temporary Bridges- timber, flying, floating bridges		
Inspection and Maintenance Of Bridge		
Inspection of bridges-General points to be observed. Pre and post		
mansoon inspection-Purpose		
Maintenance of bridges: types – routine and special Maintenance.		
Topic 4. Tunnel Engineering.		
Specific objectives:		
Draw tunnel cross sections for highways and railways.		
List data for tunnel investigation and survey.		
> State precautions in constructions of tunnel.	10	1.0
, and the second	10	16
Contents:		
4.1		
Definition, necessity, advantages, disadvantages, Classification of		
tunnels, Shape and Size of tunnels, Tunnel Cross sections for highway		
and railways		
	_	

<ul> <li>Tunnel investigations and surveying –Tunnel surveying locating center line on ground, transferring center line inside the tunnel. Shaft - its purpose and construction.</li> <li>4.2</li></ul>		
<ul> <li>Precautions in construction of tunnels Drilling equipments-drills and drills carrying equipments, Types of explosives used in tunneling. Tunnel lining and ventilation-Purpose and methods</li> </ul>		
Topic 5. Airport Engineering		
<ul> <li>Specific objectives:</li> <li>▶ Define technical terms related to airport engineering</li> <li>▶ List components of airport and types of airports</li> <li>▶ State purpose of runways, taxiway and terminal area</li> </ul>		
Contents:		
<ul> <li>Airport terminology-aerodrome, airfield, apron, approach area, cargo, control tower, clearway, hangar, runway, taxiway, terminal area, terminal building, holding apron, rudder, landing strip, landing area, flight visibility</li> </ul>	06	12
<ul> <li>Components of airports, location of airports, types of airports</li> <li>Runway – definition, purpose, runway orientation, layout patteren of runways</li> </ul>		
<ul> <li>Taxiway-definition, purpose, layout of taxiways, geometric standards of taxiways</li> </ul>		
Terminal area, terminal building-facilities to be provided		
Topic 6. Docks and Harbour Engineering Specific objectives:		
<ul> <li>Define harbours, ports and docks.</li> <li>State classification of harbours, ports and docks.</li> <li>State requirements of port and harbours.</li> </ul>	04	08
Contents:		
Harbours-defination, types, site selection, shape		
Port-definition, classification, requirements		
Docks-defination, classification, advantages and disadvantages     Total	64	100
1 otal	V4	100

# **Learning Resources:**

# 1. Books:

Sr. No.	Title	Title Author	
01	Railway Engineering	S.C. Saxena	Dhanpatrai & sons
02	Railway Track	K.R. Antia	The New Book Co. Pvt. Ltd Mumbai
03	Principles of Railway Engineering	S.C. Rangwala	Charotar Publication

04	Principles and Practice of Bridge Engineering	S.P. Bindra	Dhanpatrai & sons
05	A Text book Transportation Book of Engineering	N.L.Arora and S.P. Luthra	IPH New Delhi
06	Elements of Bridge Engineering	J.S. Alagia	Charotar Publication
07	Road railway and bridges	Birdi and Ahuja	Std.Book house
08	Harbour dock and tunnel engineering	R.Srinivasan and Rangawala	Charotar Publication
09	Airport engineering	Rangawala	Charotar Publication
10	Bridge Engineering	S.Ponnuswamy	Tata Mc Graw hill

# 2. IS, BIS and International Codes:

Sr. No.	Title
01	IS 4880,I.S.5878,Part-I to X

**Course Name: Civil Engineering Group** 

Course Code: CE/CS/CR/CV

**Semester**: Fourth

**Subject Title: Theory of Structures** 

**Subject Code:** 

**Teaching and Examination Scheme:** 

Teac	hing Sch	neme	Examination Scheme					
TH	TU	PR	PAPER HRS	TH	PR	OR	TW	TOTAL
03			03	100				100

#### NOTE:

- > Two tests each of 25 marks to be conducted as per the schedule given by MSBTE.
- > Total of tests marks for all theory subjects are to be converted out of 50 and to be entered in mark sheet under the head Sessional Work. (SW)

#### **Rationale:**

Study of Applied Chemistry is essential to Civil Engineering course. It provides knowledge of chemical properties of materials and selection of appropriate material for specific applications in the field of engineering.

Study of impurities and hardness in water, chemical reactions involved, sewage water and methods for water softening and purification will help the students to make proper use of water. The study of extraction of iron, heat treatment method to improve mechanical properties of iron without changing its chemical composition, different alloys of iron are also useful in mechanical engineering application. Study of composition and properties of cement and lime useful in their application in construction of structures. The organic coatings like paints are the materials of decoration as well as protection. Their study will help the student to apply correct methods for preserving the machines and structures.

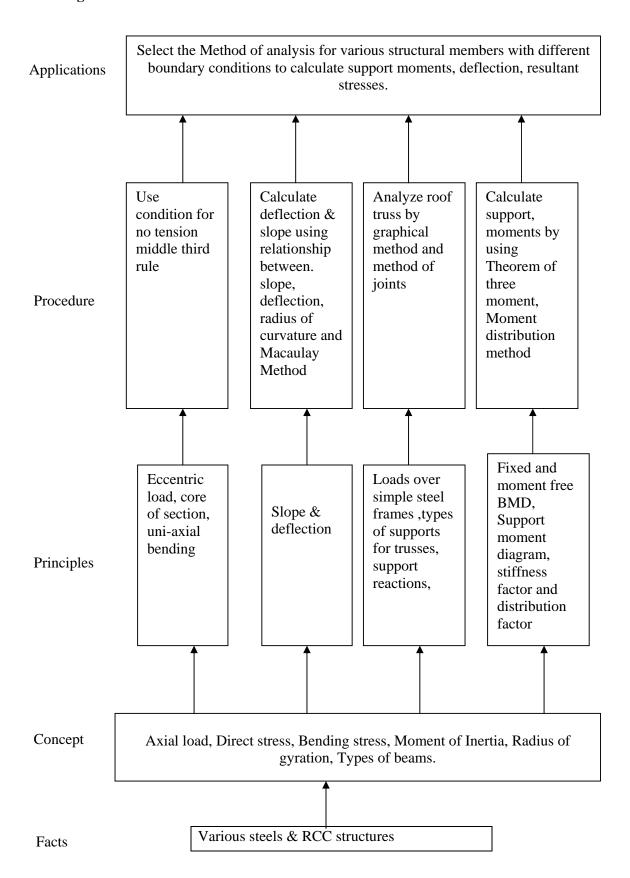
The contents of this subject are designed to enhance student's capabilities in managing the given task and in solving challenging problems in the field of civil engineering. The subject will generate curiosity of carrying out further development in all engineering fields.

## **General Objectives:**

The student will be able to

- 1. Know appropriate materials while using in construction.
- 2. Apply knowledge to enhance operative life span of construction material and structure by various protective methods.
- 3. Understand setting and hardening processes of cement and lime.
- 4. Understand appropriate method to protect the machines and structures from corrosion.
- 5. Know methods of water purification.

## **Learning Structure:**



## **Theory Content:**

<b>Topic and Contents</b>	Hours	Marks
Topic 1: Direct and Bending Stresses		
Specific Objectives:		
List direct and eccentric loads on columns.		
Write conditions of no tension for beams, columns and pillars.		
Draw stress distribution diagram at bases of column, pillars and		
chimneys subjected to wind pressure.		
Contents:		ļ
1.1(12 Marks)		ļ
<ul> <li>Introduction of direct and eccentric loads,</li> </ul>		
<ul> <li>Eccentricity about one principal axis, nature of stresses</li> </ul>		ļ
<ul> <li>Maximum and minimum stresses, resultant stress distribution</li> </ul>	10	20
diagram.	10	20
<ul> <li>Condition for no tension or zero stress at extreme fiber</li> </ul>		
<ul> <li>Limit of eccentricity, core of section for rectangular and circular cross sections</li> </ul>		
Middle third rule.  (08 Marks)		
1.2		
• Chimneys subjected to wind, rectangular and circular cross section,		
wind pressure, coefficient of wind pressure, stress distribution diagram at base.		
<ul> <li>Dams subjected to water pressure.</li> <li>Topics 2: Slope and Deflection</li> </ul>	+	
Specific Objectives:		
Specific Objectives.		
> State meaning of slope and deflection and stiffness of simply supported		
beams and cantilevers.		
Calculate slope and deflection of simply supported and cantilever beam		
subjected to point load and UDL by Macaley method.		
> State relationship between slope and deflection and radius of curvature.		
Contents:		
2.1(10 Marks)		
<ul> <li>Concept of slope and deflection, stiffness of beams.</li> </ul>	10	20
Relation among bending moment, slope deflection and radius of		
curvature, differential equation (no derivation), double integration		
method to find slope and defection of simply supported and		
cantilever beam.		
2.2(10 Marks)		
<ul> <li>Macaulay's method for slope and deflection, application to simply</li> </ul>		
supported and cantilever beam subjected to concentrated and		
uniformly distributed load on entire span,.		
Topics 3: Fixed Beam		
Specific Objectives:		
State meaning of fixity effects and list advantages of fixed beam.		
Write the principle of superposition.	06	12
Draw BMD and SFD for fixed beams with point load and UDL.		12
Contents:		
Fixed Beam		

Concept of fixity, effect of fixity, advantages and disadvantages of fixed beam. Principle of superposition. Fixed end moments from first principle for beam subjected to UDL over entire span, central point load, Point load other than mid span. Application of standard formulae in finding moments and drawing S.F. and B.M. diagrams for a fixed beam (Derivation need not be asked in the examination).  Topics 4: Continuous Beam Specific Objectives: State the effects of continuity of beams and nature of moments induced. Write Calpeyron's theorem of three moments (No derivation) Draw sketches of BMD and SFD for continuous beams.  Contents: Continuous Beam Definition, effect of continuity practical example, nature of moments induced due to continuity, concept of deflected shape Clapeyron's theorem of three moment (no derivation). Application of theorem maximum up to three spans and two unknown support moment only, Support at same level, spans having same and different moment of incrtia subjected to concentrated loads and uniformly distributed loads over entire span. Drawing SF and BM diagrams for continuous beams.  Topics 5: Moment Distribution Method Specific Objectives: List introduction and sign convention for fixed end moments. State meaning of carry over factor, stiffness factor and distribution factor. Application of moment distribution method for various types of continuous beams subjected to concentrated loads and uniformly distributed load over entire span having same or different moment of inertia up to three spans and two unknown support moment only, SF and BM diagrams (Supports at same level) Introduction to portal frames — Types of portal frames (No problems shall be asked on portal frames).  Topic 6: Simple Frames Specific Objectives:  List tipes of forces in different members.  List types of forces in different members.  Contents:  Simple Frames  Types of trusses (Simple, Fink, compound fink, French roof truss,			
Principle of superposition. Fixed end moments from first principle for beam subjected to UDL over entire span, central point load. Point load other than mid span. Application of standard formulae in finding moments and drawing S.F. and B.M. diagrams for a fixed beam (Derivation need not be asked in the examination).  Topics 4: Continuous Beam Specific Objectives:  State the effects of continuity of beams and nature of moments induced. Write Calpeyron's theorem of three moments (No derivation) Draw sketches of BMD and SFD for continuous beams.  Contents: Continuous Beam  Definition, effect of continuity practical example, nature of moments induced due to continuity, concept of deflected shape Clapeyron's theorem of three moment (no derivation). Application of theorem maximum up to three spans and two unknown support moment only, Support at same level, spans having same and different moment of inertia subjected to concentrated loads and uniformly distributed loads over entire span. Drawing SF and BM diagrams for continuous beams.  Topics S: Moment Distribution Method  Specific Objectives:  List introduction and sign convention for fixed end moments. State meaning of carry over factor, stiffness factor and distribution factor. Application of moment distribution method for various types of continuous beams subjected to concentrated loads and uniformly distributed load over entire span having same or different moment of inertia up to three spans and two unknown support moment only, SF and BM diagrams (Supports at same level) Introduction to portal frames — Types of portal frames (No problems shall be asked on portal frames).  Topic 6: Simple Frames  Specific Objectives:  List different types of roof trusses.  List types of forces in different members.  Contents:  Simple Frames			
Fixed end moments from first principle for beam subjected to UDL over entire span, central point load, Point load other than mid span.  Application of standard formulae in finding moments and drawing S.F. and B.M. diagrams for a fixed beam (Derivation need not be asked in the examination).  Topics 4: Continuous Beam Specific Objectives:  State the effects of continuity of beams and nature of moments induced.  Write Calpeyron's theorem of three moments (No derivation)  Draw sketches of BMD and SFD for continuous beams.  Contents:  Continuous Beam  Definition, effect of continuity practical example, nature of moments induced due to continuity, concept of deflected shape  Clapeyron's theorem of three moment (no derivation).  Application of theorem maximum up to three spans and two unknown support moment ofly, Support at same level, spans having same and different moment of inertia subjected to concentrated loads and uniformly distributed loads over entire span.  Drawing SF and BM diagrams for continuous beams.  Topics 5: Moment Distribution Method Specific Objectives:  List introduction and sign convention for fixed end moments.  State meaning of carry over factor, stiffness factor and distribution factor.  Application of moment distribution method for various types of continuous beams subjected to concentrated loads and uniformly distributed load over entire span having same or different moment of inertia up to three spans and two unknown support moment only, SF and BM diagrams (Supports at same level)  Introduction to portal frames — Types of portal frames (No problems shall be asked on portal frames).  Topic 6: Simple Frames  Specific Objectives:  List different types of roof trusses.  State conditions for redundant and non-redundant frames.  List types of forces in different members.  Contents:  Simple Frames	fixed beam.		
over entire span, central point load, Point load other than mid span.  Application of standard formulae in finding moments and drawing S.F. and B.M. diagrams for a fixed beam (Derivation need not be asked in the examination).  Topics 4: Continuous Beam Specific Objectives:  State the effects of continuity of beams and nature of moments induced.  Write Calpeyron's theorem of three moments (No derivation)  Draw sketches of BMD and SFD for continuous beams.  Contents:  Continuous Beam  Definition, effect of continuity practical example, nature of moments induced due to continuity, concept of deflected shape  Clapeyron's theorem of three moment (no derivation).  Application of theorem maximum up to three spans and two unknown support moment only, Support at same level, spans having same and different moment of inertia subjected to concentrated loads and uniformly distributed loads over entire span.  Drawing SF and BM diagrams for continuous beams.  Topics 5: Moment Distribution Method  Specific Objectives:  List introduction and sign convention for fixed end moments.  State meaning of carry over factor, stiffness factor and distribution factor.  Draw BMD, SFD with support at same level.  Contents:  Moment Distribution Method.  Introduction, sign convention  Carry over factor, stiffness factor, distribution factor.  Application of moment distribution method for various types of continuous beams subjected to concentrated loads and uniformly distributed load over entire span having same or different moment of inertia up to three spans and two unknown support moment only, SF and BM diagrams (Supports at same level)  Introduction to portal frames — Types of portal frames (No problems shall be asked on portal frames).  Topic 6: Simple Frames  Specific Objectives:  List different types of roof trusses.  State conditions for redundant and non-redundant frames.  List types of forces in different members.  Contents:	<ul> <li>Principle of superposition.</li> </ul>		
Application of standard formulae in finding moments and drawing S.F. and B.M. diagrams for a fixed beam (Derivation need not be asked in the examination).  Topics 4: Continuous Beam  Specific Objectives:  State the effects of continuity of beams and nature of moments induced.  Write Calpeyron's theorem of three moments (No derivation)  Draw sketches of BMD and SFD for continuous beams.  Contents:  Continuous Beam  Definition, effect of continuity practical example, nature of moments induced due to continuity, concept of deflected shape  Clapeyron's theorem of three moment (no derivation).  Application of theorem maximum up to three spans and two unknown support moment only, Support at same level, spans having same and different moment of inertia subjected to concentrated loads and uniformly distributed loads over entire span.  Drawing SF and BM diagrams for continuous beams.  Topics S: Moment Distribution Method  Specific Objectives:  List introduction and sign convention for fixed end moments.  State meaning of carry over factor, stiffness factor and distribution factor.  Application of moment distribution method for various types of continuous beams subjected to concentrated loads and uniformly distributed load over entire span having same or different moment of inertia up to three spans and two unknown support moment only, SF and BM diagrams (Supports at same level)  Introduction to portal frames — Types of portal frames (No problems shall be asked on portal frames).  Topic 6: Simple Frames  Specific Objectives:  List different types of roof trusses.  State conditions for redundant and non-redundant frames.  List types of forces in different members.  Contents:  Simple Frames	• Fixed end moments from first principle for beam subjected to UDL		
S.F. and B.M. diagrams for a fixed beam (Derivation need not be asked in the examination).  Topics 4: Continuous Beam  Specific Objectives:  > State the effects of continuity of beams and nature of moments induced.  > Write Calpeyron's theorem of three moments (No derivation)  > Draw sketches of BMD and SFD for continuous beams.  Contents:  Continuous Beam  • Definition, effect of continuity practical example, nature of moments induced due to continuity, concept of deflected shape  • Clapeyron's theorem of three moment (no derivation).  • Application of theorem maximum up to three spans and two unknown support moment only, Support at same level, spans having same and different moment of inertia subjected to concentrated loads and uniformly distributed loads over entire span.  • Drawing SF and BM diagrams for continuous beams.  Topics 5: Moment Distribution Method  Specific Objectives:  > List introduction and sign convention for fixed end moments.  > State meaning of carry over factor, stiffness factor and distribution factor.  • Draw BMD, SFD with support at same level.  Contents:  Moment Distribution Method.  • Introduction, sign convention  • Carry over factor, stiffness factor, distribution factor.  • Application of moment distribution method for various types of continuous beams subjected to concentrated loads and uniformly distributed load over entire span having same or different moment of inertia up to three spans and two unknown support moment only, SF and BM diagrams (Supports at same level)  • Introduction to portal frames — Types of portal frames (No problems shall be asked on portal frames).  Topic 6: Simple Frames  Specific Objectives:  > List different types of roof trusses.  > List types of forces in different members.  Contents:  Simple Frames	over entire span, central point load, Point load other than mid span.		
S.F. and B.M. diagrams for a fixed beam (Derivation need not be asked in the examination).  Topics 4: Continuous Beam  Specific Objectives:  > State the effects of continuity of beams and nature of moments induced.  > Write Calpeyron's theorem of three moments (No derivation)  > Draw sketches of BMD and SFD for continuous beams.  Contents:  Continuous Beam  • Definition, effect of continuity practical example, nature of moments induced due to continuity, concept of deflected shape  • Clapeyron's theorem of three moment (no derivation).  • Application of theorem maximum up to three spans and two unknown support moment only, Support at same level, spans having same and different moment of inertia subjected to concentrated loads and uniformly distributed loads over entire span.  • Drawing SF and BM diagrams for continuous beams.  Topics 5: Moment Distribution Method  Specific Objectives:  > List introduction and sign convention for fixed end moments.  > State meaning of carry over factor, stiffness factor and distribution factor.  • Draw BMD, SFD with support at same level.  Contents:  Moment Distribution Method.  • Introduction, sign convention  • Carry over factor, stiffness factor, distribution factor.  • Application of moment distribution method for various types of continuous beams subjected to concentrated loads and uniformly distributed load over entire span having same or different moment of inertia up to three spans and two unknown support moment only, SF and BM diagrams (Supports at same level)  • Introduction to portal frames — Types of portal frames (No problems shall be asked on portal frames).  Topic 6: Simple Frames  Specific Objectives:  > List different types of roof trusses.  > List types of forces in different members.  Contents:  Simple Frames	<ul> <li>Application of standard formulae in finding moments and drawing</li> </ul>		
asked in the examination).  Topics 4: Continuous Beam Specific Objectives:  State the effects of continuity of beams and nature of moments induced.  Write Calpeyron's theorem of three moments (No derivation)  Draw sketches of BMD and SFD for continuous beams.  Contents: Continuous Beam  • Definition, effect of continuity, concept of deflected shape  • Clapeyron's theorem of three moment (no derivation).  • Application of theorem maximum up to three spans and two unknown support moment only, Support at same level, spans having same and different moment of inertia subjected to concentrated loads and uniformly distributed loads over entire span.  • Drawing SF and BM diagrams for continuous beams.  Topics 5: Moment Distribution Method Specific Objectives:  > List introduction and sign convention for fixed end moments.  > State meaning of carry over factor, stiffness factor and distribution factor.  • Draw BMD, SFD with support at same level.  Contents:  Moment Distribution Method.  • Introduction, sign convention  • Carry over factor, stiffness factor, distribution factor.  • Application of moment distribution method for various types of continuous beams subjected to concentrated loads and uniformly distributed load over entire span having same or different moment of incritia up to three spans and two unknown support moment only, SF and BM diagrams (Supports at same level)  • Introduction to portal frames — Types of portal frames (No problems shall be asked on portal frames).  Topic 6: Simple Frames  Specific Objectives:  > List different types of roof trusses.  > State conditions for redundant and non-redundant frames.  > List different types of force in different members.  Contents:  Simple Frames			
Specific Objectives:  > State the effects of continuity of beams and nature of moments induced.  > Write Calpeyron's theorem of three moments (No derivation)  > Draw sketches of BMD and SFD for continuous beams.  Contents:  Continuous Beam  • Definition, effect of continuity, concept of deflected shape  • Clapeyron's theorem of three moment (no derivation).  • Application of theorem maximum up to three spans and two unknown support moment only, Support at same level, spans having same and different moment of inertia subjected to concentrated loads and uniformly distributed loads over entire span.  • Drawing SF and BM diagrams for continuous beams.  Topics 5: Moment Distribution Method  Specific Objectives:  > List introduction and sign convention for fixed end moments.  > State meaning of carry over factor, stiffness factor and distribution factor.  • Draw BMD, SFD with support at same level.  Contents:  Moment Distribution Method.  • Introduction, sign convention  • Carry over factor, stiffness factor, distribution factor.  • Application of moment distribution method for various types of continuous beams subjected to concentrated loads and uniformly distributed load over entire span having same or different moment of inertia up to three spans and two unknown support moment only, SF and BM diagrams (Supports at same level)  • Introduction to portal frames — Types of portal frames (No problems shall be asked on portal frames — Types of portal frames (No problems shall be asked on portal frames — Types of portal frames (No problems shall be asked on portal frames).  Topic 6: Simple Frames  Specific Objectives:  > List different types of roof trusses.  > List types of forces in different members.  Contents:  Simple Frames			
> State the effects of continuity of beams and nature of moments induced. > Write Calpeyron's theorem of three moments (No derivation) > Draw sketches of BMD and SFD for continuous beams.  Contents: Continuous Beam  • Definition, effect of continuity, concept of deflected shape • Clapeyron's theorem of three moment (no derivation). • Application of theorem maximum up to three spans and two unknown support moment only, Support at same level, spans having same and different moment of inertia subjected to concentrated loads and uniformly distributed loads over entire span. • Drawing SF and BM diagrams for continuous beams.  Topics 5: Moment Distribution Method Specific Objectives:  > List introduction and sign convention for fixed end moments. > State meaning of carry over factor, stiffness factor and distribution factor.  > Draw BMD, SFD with support at same level. Contents:  Moment Distribution Method.  • Introduction, sign convention • Carry over factor, stiffness factor, distribution factor. • Application of moment distribution method for various types of continuous beams subjected to concentrated loads and uniformly distributed load over entire span having same or different moment of inertia up to three spans and two unknown support moment only, SF and BM diagrams (Supports at same level) • Introduction to portal frames — Types of portal frames (No problems shall be asked on portal frames).  Topic 6: Simple Frames  Specific Objectives:  > List different types of roof trusses.  > List types of forces in different members.  Contents:  Simple Frames	Topics 4: Continuous Beam		
<ul> <li>➤ Write Calpeyron's theorem of three moments (No derivation)</li> <li>➤ Draw sketches of BMD and SFD for continuous beams.</li> <li>Contents:</li> <li>Continuous Beam</li> <li>Definition, effect of continuity practical example, nature of moments induced due to continuity, concept of deflected shape</li> <li>Clapeyron's theorem of three moment (no derivation).</li> <li>Application of theorem maximum up to three spans and two unknown support moment ofl inertia subjected to concentrated loads and uniformly distributed loads over entire span.</li> <li>Drawing SF and BM diagrams for continuous beams.</li> </ul> Topics 5: Moment Distribution Method Specific Objectives: <ul> <li>List introduction and sign convention for fixed end moments.</li> <li>State meaning of carry over factor, stiffness factor and distribution factor.</li> <li>Draw BMD, SFD with support at same level.</li> </ul> Contents: <ul> <li>Moment Distribution Method.</li> <li>Introduction, sign convention</li> <li>Carry over factor, stiffness factor, distribution factor.</li> <li>Application of moment distribution method for various types of continuous beams subjected to concentrated loads and uniformly distributed load over entire span having same or different moment of inertia up to three spans and two unknown support moment only, SF and BM diagrams (Supports at same level)</li> <li>Introduction to portal frames — Types of portal frames (No problems shall be asked on portal frames).</li> </ul> Topic 6: Simple Frames Specific Objectives: <ul> <li>List different types of roof trusses.</li> <li>State conditions for redundant and non-redundant frames.</li> <li>List types of forces in different members.</li> </ul> Contents: Simple Frames	Specific Objectives:		
<ul> <li>➤ Write Calpeyron's theorem of three moments (No derivation)</li> <li>➤ Draw sketches of BMD and SFD for continuous beams.</li> <li>Contents:</li> <li>Continuous Beam</li> <li>Definition, effect of continuity practical example, nature of moments induced due to continuity, concept of deflected shape</li> <li>Clapeyron's theorem of three moment (no derivation).</li> <li>Application of theorem maximum up to three spans and two unknown support moment ofly, Support at same level, spans having same and different moment of inertia subjected to concentrated loads and uniformly distributed loads over entire span.</li> <li>Drawing SF and BM diagrams for continuous beams.</li> </ul> Topics 5: Moment Distribution Method Specific Objectives: <ul> <li>List introduction and sign convention for fixed end moments.</li> <li>State meaning of carry over factor, stiffness factor and distribution factor.</li> <li>Draw BMD, SFD with support at same level.</li> </ul> Contents: <ul> <li>Moment Distribution Method.</li> <li>Introduction, sign convention</li> <li>Carry over factor, stiffness factor, distribution factor.</li> <li>Application of moment distribution method for various types of continuous beams subjected to concentrated loads and uniformly distributed load over entire span having same or different moment of inertia up to three spans and two unknown support moment only, SF and BM diagrams (Supports at same level)</li> <li>Introduction to portal frames — Types of portal frames (No problems shall be asked on portal frames).</li> </ul> Topic 6: Simple Frames Specific Objectives: <ul> <li>List different types of roof trusses.</li> <li>State conditions for redundant and non-redundant frames.</li> <li>List types of forces in different members.</li> </ul> Contents: Simple Frames	> State the effects of continuity of beams and nature of moments induced.		
Contents: Continuous Beam  Definition, effect of continuity practical example, nature of moments induced due to continuity, concept of deflected shape  Clapeyron's theorem of three moment (no derivation).  Application of theorem maximum up to three spans and two unknown support moment only, Support at same level, spans having same and different moment of inertia subjected to concentrated loads and uniformly distributed loads over entire span.  Drawing SF and BM diagrams for continuous beams.  Topies 5: Moment Distribution Method  Specific Objectives:  List introduction and sign convention for fixed end moments.  State meaning of carry over factor, stiffness factor and distribution factor.  Draw BMD, SFD with support at same level.  Contents:  Moment Distribution Method.  16  Carry over factor, stiffness factor, distribution factor.  Application of moment distribution method for various types of continuous beams subjected to concentrated loads and uniformly distributed load over entire span having same or different moment of inertia up to three spans and two unknown support moment only, SF and BM diagrams (Supports at same level)  Introduction to portal frames — Types of portal frames (No problems shall be asked on portal frames).  Topic 6: Simple Frames  Specific Objectives:  List different types of roof trusses.  State conditions for redundant and non-redundant frames.  List types of forces in different members.  Contents:  Simple Frames	Write Calpeyron's theorem of three moments (No derivation)		
Ontinuous Beam  Definition, effect of continuity practical example, nature of moments induced due to continuity, concept of deflected shape Clapeyron's theorem of three moment (no derivation). Application of theorem maximum up to three spans and two unknown support moment only, Support at same level, spans having same and different moment of inertia subjected to concentrated loads and uniformly distributed loads over entire span. Drawing SF and BM diagrams for continuous beams.  Topics 5: Moment Distribution Method Specific Objectives: List introduction and sign convention for fixed end moments. State meaning of carry over factor, stiffness factor and distribution factor. Draw BMD, SFD with support at same level. Contents:  Moment Distribution Method.  Introduction, sign convention Carry over factor, stiffness factor, distribution factor. Application of moment distribution method for various types of continuous beams subjected to concentrated loads and uniformly distributed load over entire span having same or different moment of inertia up to three spans and two unknown support moment only, SF and BM diagrams (Supports at same level) Introduction to portal frames – Types of portal frames (No problems shall be asked on portal frames).  Topic 6: Simple Frames  Specific Objectives:  List different types of roof trusses. List types of forces in different members.  Contents:  Simple Frames			
Definition, effect of continuity practical example, nature of moments induced due to continuity, concept of deflected shape Clapeyron's theorem of three moment (no derivation). Application of theorem maximum up to three spans and two unknown support moment only, Support at same level, spans having same and different moment of inertia subjected to concentrated loads and uniformly distributed loads over entire span. Drawing SF and BM diagrams for continuous beams.  Topics 5: Moment Distribution Method Specific Objectives:  List introduction and sign convention for fixed end moments. State meaning of carry over factor, stiffness factor and distribution factor. Draw BMD, SFD with support at same level. Contents:  Moment Distribution Method.  Introduction, sign convention Carry over factor, stiffness factor, distribution factor. Application of moment distribution method for various types of continuous beams subjected to concentrated loads and uniformly distributed load over entire span having same or different moment of inertia up to three spans and two unknown support moment only, SF and BM diagrams (Supports at same level) Introduction to portal frames – Types of portal frames (No problems shall be asked on portal frames).  Topic 6: Simple Frames  Specific Objectives:  List different types of roof trusses. State conditions for redundant and non-redundant frames. List types of forces in different members.  Contents: Simple Frames	Contents:		
induced due to continuity, concept of deflected shape  Clapeyron's theorem of three moment (no derivation).  Application of theorem maximum up to three spans and two unknown support moment only, Support at same level, spans having same and different moment of inertia subjected to concentrated loads and uniformly distributed loads over entire span.  Drawing SF and BM diagrams for continuous beams.  Topics 5: Moment Distribution Method  Specific Objectives:  List introduction and sign convention for fixed end moments.  State meaning of carry over factor, stiffness factor and distribution factor.  Draw BMD, SFD with support at same level.  Contents:  Moment Distribution Method.  Introduction, sign convention  Carry over factor, stiffness factor, distribution factor.  Application of moment distribution method for various types of continuous beams subjected to concentrated loads and uniformly distributed load over entire span having same or different moment of inertia up to three spans and two unknown support moment only, SF and BM diagrams (Supports at same level)  Introduction to portal frames – Types of portal frames (No problems shall be asked on portal frames).  Topic 6: Simple Frames  Specific Objectives:  List different types of roof trusses.  State conditions for redundant and non-redundant frames.  List types of forces in different members.  Contents:  Simple Frames	Continuous Beam		
induced due to continuity, concept of deflected shape  Clapeyron's theorem of three moment (no derivation).  Application of theorem maximum up to three spans and two unknown support moment only, Support at same level, spans having same and different moment of inertia subjected to concentrated loads and uniformly distributed loads over entire span.  Drawing SF and BM diagrams for continuous beams.  Topics 5: Moment Distribution Method  Specific Objectives:  List introduction and sign convention for fixed end moments.  State meaning of carry over factor, stiffness factor and distribution factor.  Draw BMD, SFD with support at same level.  Contents:  Moment Distribution Method.  Introduction, sign convention  Carry over factor, stiffness factor, distribution factor.  Application of moment distribution method for various types of continuous beams subjected to concentrated loads and uniformly distributed load over entire span having same or different moment of inertia up to three spans and two unknown support moment only, SF and BM diagrams (Supports at same level)  Introduction to portal frames – Types of portal frames (No problems shall be asked on portal frames).  Topic 6: Simple Frames  Specific Objectives:  List different types of roof trusses.  State conditions for redundant and non-redundant frames.  List types of forces in different members.  Contents:  Simple Frames	• Definition, effect of continuity practical example, nature of moments	08	16
Clapeyron's theorem of three moment (no derivation). Application of theorem maximum up to three spans and two unknown support moment only, Support at same level, spans having same and different moment of intria subjected to concentrated loads and uniformly distributed loads over entire span. Drawing SF and BM diagrams for continuous beams.  Topics 5: Moment Distribution Method Specific Objectives:  List introduction and sign convention for fixed end moments.  State meaning of carry over factor, stiffness factor and distribution factor.  Draw BMD, SFD with support at same level.  Contents:  Moment Distribution Method.  Introduction, sign convention Carry over factor, stiffness factor, distribution factor. Application of moment distribution method for various types of continuous beams subjected to concentrated loads and uniformly distributed load over entire span having same or different moment of inertia up to three spans and two unknown support moment only, SF and BM diagrams (Supports at same level)  Introduction to portal frames — Types of portal frames (No problems shall be asked on portal frames).  Topic 6: Simple Frames  Specific Objectives:  List different types of roof trusses.  State conditions for redundant and non-redundant frames.  List types of forces in different members.  Contents:  Simple Frames	, · · · · · · · · · · · · · · · · · · ·		
Application of theorem maximum up to three spans and two unknown support moment only, Support at same level, spans having same and different moment of inertia subjected to concentrated loads and uniformly distributed loads over entire span.      Drawing SF and BM diagrams for continuous beams.  Topics 5: Moment Distribution Method  Specific Objectives:      List introduction and sign convention for fixed end moments.      State meaning of carry over factor, stiffness factor and distribution factor.      Draw BMD, SFD with support at same level.  Contents:  Moment Distribution Method.      Introduction, sign convention     Carry over factor, stiffness factor, distribution factor.      Application of moment distribution method for various types of continuous beams subjected to concentrated loads and uniformly distributed load over entire span having same or different moment of inertia up to three spans and two unknown support moment only, SF and BM diagrams (Supports at same level)      Introduction to portal frames — Types of portal frames (No problems shall be asked on portal frames).  Topic 6: Simple Frames  Specific Objectives:      List different types of roof trusses.      State conditions for redundant and non-redundant frames.      List types of forces in different members.  Contents:  Simple Frames			
unknown support moment only, Support at same level, spans having same and different moment of inertia subjected to concentrated loads and uniformly distributed loads over entire span.  • Drawing SF and BM diagrams for continuous beams.  Topics 5: Moment Distribution Method  Specific Objectives:  > List introduction and sign convention for fixed end moments.  > State meaning of carry over factor, stiffness factor and distribution factor.  > Draw BMD, SFD with support at same level.  Contents:  Moment Distribution Method.  • Introduction, sign convention  • Carry over factor, stiffness factor, distribution factor.  • Application of moment distribution method for various types of continuous beams subjected to concentrated loads and uniformly distributed load over entire span having same or different moment of inertia up to three spans and two unknown support moment only, SF and BM diagrams (Supports at same level)  • Introduction to portal frames – Types of portal frames (No problems shall be asked on portal frames).  Topic 6: Simple Frames  Specific Objectives:  > List different types of roof trusses.  > State conditions for redundant and non-redundant frames.  > List types of forces in different members.  Contents:  Simple Frames	± ₹		
same and different moment of inertia subjected to concentrated loads and uniformly distributed loads over entire span.  • Drawing SF and BM diagrams for continuous beams.  Topics 5: Moment Distribution Method Specific Objectives:  > List introduction and sign convention for fixed end moments.  > State meaning of carry over factor, stiffness factor and distribution factor.  > Draw BMD, SFD with support at same level.  Contents:  Moment Distribution Method.  • Introduction, sign convention • Carry over factor, stiffness factor, distribution factor.  • Application of moment distribution method for various types of continuous beams subjected to concentrated loads and uniformly distributed load over entire span having same or different moment of inertia up to three spans and two unknown support moment only, SF and BM diagrams (Supports at same level)  • Introduction to portal frames – Types of portal frames (No problems shall be asked on portal frames).  Topic 6: Simple Frames  Specific Objectives:  > List different types of roof trusses.  > State conditions for redundant and non-redundant frames.  > List types of forces in different members.  Contents:  Simple Frames			
and uniformly distributed loads over entire span.  Drawing SF and BM diagrams for continuous beams.  Topics 5: Moment Distribution Method  Specific Objectives:  List introduction and sign convention for fixed end moments.  State meaning of carry over factor, stiffness factor and distribution factor.  Draw BMD, SFD with support at same level.  Contents:  Moment Distribution Method.  Introduction, sign convention  Carry over factor, stiffness factor, distribution factor.  Application of moment distribution method for various types of continuous beams subjected to concentrated loads and uniformly distributed load over entire span having same or different moment of inertia up to three spans and two unknown support moment only, SF and BM diagrams (Supports at same level)  Introduction to portal frames – Types of portal frames (No problems shall be asked on portal frames).  Topic 6: Simple Frames  Specific Objectives:  List different types of roof trusses.  State conditions for redundant and non- redundant frames.  List types of forces in different members.  Contents:  Simple Frames			
Drawing SF and BM diagrams for continuous beams.  Topics 5: Moment Distribution Method Specific Objectives:      List introduction and sign convention for fixed end moments.      State meaning of carry over factor, stiffness factor and distribution factor.      Draw BMD, SFD with support at same level.  Contents:  Moment Distribution Method.      Introduction, sign convention     Carry over factor, stiffness factor, distribution factor.      Application of moment distribution method for various types of continuous beams subjected to concentrated loads and uniformly distributed load over entire span having same or different moment of inertia up to three spans and two unknown support moment only, SF and BM diagrams (Supports at same level)      Introduction to portal frames — Types of portal frames (No problems shall be asked on portal frames).  Topic 6: Simple Frames  Specific Objectives:      List different types of roof trusses.      State conditions for redundant and non- redundant frames.      List types of forces in different members.  Contents:  Simple Frames			
Topics 5: Moment Distribution Method Specific Objectives:  > List introduction and sign convention for fixed end moments.  > State meaning of carry over factor, stiffness factor and distribution factor.  > Draw BMD, SFD with support at same level.  Contents:  Moment Distribution Method.  • Introduction, sign convention • Carry over factor, stiffness factor, distribution factor. • Application of moment distribution method for various types of continuous beams subjected to concentrated loads and uniformly distributed load over entire span having same or different moment of inertia up to three spans and two unknown support moment only, SF and BM diagrams (Supports at same level)  • Introduction to portal frames – Types of portal frames (No problems shall be asked on portal frames).  Topic 6: Simple Frames  Specific Objectives:  > List different types of roof trusses.  > List types of forces in different members.  Contents:  Simple Frames	·		
Specific Objectives:  > List introduction and sign convention for fixed end moments.  > State meaning of carry over factor, stiffness factor and distribution factor.  > Draw BMD, SFD with support at same level.  Contents:  Moment Distribution Method.  • Introduction, sign convention • Carry over factor, stiffness factor, distribution factor. • Application of moment distribution method for various types of continuous beams subjected to concentrated loads and uniformly distributed load over entire span having same or different moment of inertia up to three spans and two unknown support moment only, SF and BM diagrams (Supports at same level) • Introduction to portal frames – Types of portal frames (No problems shall be asked on portal frames).  Topic 6: Simple Frames  Specific Objectives:  > List different types of roof trusses.  > State conditions for redundant and non- redundant frames.  > List types of forces in different members.  Contents:  Simple Frames			
<ul> <li>List introduction and sign convention for fixed end moments.</li> <li>State meaning of carry over factor, stiffness factor and distribution factor.</li> <li>Draw BMD, SFD with support at same level.</li> <li>Contents:          <ul> <li>Moment Distribution Method.</li> </ul> </li> <li>Introduction, sign convention         <ul> <li>Carry over factor, stiffness factor, distribution factor.</li> <li>Application of moment distribution method for various types of continuous beams subjected to concentrated loads and uniformly distributed load over entire span having same or different moment of inertia up to three spans and two unknown support moment only, SF and BM diagrams (Supports at same level)</li> <li>Introduction to portal frames – Types of portal frames (No problems shall be asked on portal frames).</li> </ul> </li> <li>Topic 6: Simple Frames</li> <li>Specific Objectives:         <ul> <li>List different types of roof trusses.</li> <li>State conditions for redundant and non-redundant frames.</li> <li>List types of forces in different members.</li> </ul> </li> <li>Contents:</li> <li>Simple Frames</li> </ul>			
<ul> <li>➤ State meaning of carry over factor, stiffness factor and distribution factor.</li> <li>➤ Draw BMD, SFD with support at same level.</li> <li>Contents:</li> <li>Moment Distribution Method.</li> <li>• Introduction, sign convention</li> <li>• Carry over factor, stiffness factor, distribution factor.</li> <li>• Application of moment distribution method for various types of continuous beams subjected to concentrated loads and uniformly distributed load over entire span having same or different moment of inertia up to three spans and two unknown support moment only, SF and BM diagrams (Supports at same level)</li> <li>• Introduction to portal frames – Types of portal frames (No problems shall be asked on portal frames).</li> <li>Topic 6: Simple Frames</li> <li>Specific Objectives:</li> <li>➤ List different types of roof trusses.</li> <li>➤ State conditions for redundant and non-redundant frames.</li> <li>➤ List types of forces in different members.</li> <li>Contents:</li> <li>Simple Frames</li> </ul>	1 =		
factor.  Draw BMD, SFD with support at same level.  Contents:  Moment Distribution Method.  Introduction, sign convention Carry over factor, stiffness factor, distribution factor. Application of moment distribution method for various types of continuous beams subjected to concentrated loads and uniformly distributed load over entire span having same or different moment of inertia up to three spans and two unknown support moment only, SF and BM diagrams (Supports at same level) Introduction to portal frames – Types of portal frames (No problems shall be asked on portal frames).  Topic 6: Simple Frames  Specific Objectives:  List different types of roof trusses. State conditions for redundant and non- redundant frames. List types of forces in different members.  Contents:  Simple Frames			
<ul> <li>▶ Draw BMD, SFD with support at same level.  Contents:  Moment Distribution Method.          <ul> <li>Introduction, sign convention</li> <li>Carry over factor, stiffness factor, distribution factor.</li> <li>Application of moment distribution method for various types of continuous beams subjected to concentrated loads and uniformly distributed load over entire span having same or different moment of inertia up to three spans and two unknown support moment only, SF and BM diagrams (Supports at same level)</li> <li>Introduction to portal frames – Types of portal frames (No problems shall be asked on portal frames).</li> </ul> </li> <li>Topic 6: Simple Frames</li> <li>Specific Objectives:         <ul> <li>List different types of roof trusses.</li> <li>State conditions for redundant and non- redundant frames.</li> <li>List types of forces in different members.</li> </ul> </li> <li>Contents:</li> <li>Simple Frames</li> </ul>			
Contents:  Moment Distribution Method.  Introduction, sign convention Carry over factor, stiffness factor, distribution factor. Application of moment distribution method for various types of continuous beams subjected to concentrated loads and uniformly distributed load over entire span having same or different moment of inertia up to three spans and two unknown support moment only, SF and BM diagrams (Supports at same level) Introduction to portal frames – Types of portal frames (No problems shall be asked on portal frames).  Topic 6: Simple Frames  Specific Objectives:  List different types of roof trusses.  State conditions for redundant and non- redundant frames.  List types of forces in different members.  Contents:  Simple Frames			
Moment Distribution Method.  • Introduction, sign convention • Carry over factor, stiffness factor, distribution factor. • Application of moment distribution method for various types of continuous beams subjected to concentrated loads and uniformly distributed load over entire span having same or different moment of inertia up to three spans and two unknown support moment only, SF and BM diagrams (Supports at same level) • Introduction to portal frames – Types of portal frames (No problems shall be asked on portal frames).  Topic 6: Simple Frames  Specific Objectives:  > List different types of roof trusses. > State conditions for redundant and non- redundant frames. > List types of forces in different members.  Contents:  Simple Frames			
<ul> <li>Introduction, sign convention</li> <li>Carry over factor, stiffness factor, distribution factor.</li> <li>Application of moment distribution method for various types of continuous beams subjected to concentrated loads and uniformly distributed load over entire span having same or different moment of inertia up to three spans and two unknown support moment only, SF and BM diagrams (Supports at same level)</li> <li>Introduction to portal frames – Types of portal frames (No problems shall be asked on portal frames).</li> </ul> Topic 6: Simple Frames Specific Objectives: <ul> <li>List different types of roof trusses.</li> <li>State conditions for redundant and non- redundant frames.</li> <li>List types of forces in different members.</li> </ul> Contents: <ul> <li>O 6</li> </ul> Simple Frames Simple Frames			
<ul> <li>Introduction, sign convention</li> <li>Carry over factor, stiffness factor, distribution factor.</li> <li>Application of moment distribution method for various types of continuous beams subjected to concentrated loads and uniformly distributed load over entire span having same or different moment of inertia up to three spans and two unknown support moment only, SF and BM diagrams (Supports at same level)</li> <li>Introduction to portal frames – Types of portal frames (No problems shall be asked on portal frames).</li> </ul> Topic 6: Simple Frames Specific Objectives: <ul> <li>List different types of roof trusses.</li> <li>State conditions for redundant and non- redundant frames.</li> <li>List types of forces in different members.</li> </ul> Contents: <ul> <li>O 6</li> </ul> Simple Frames Simple Frames			
<ul> <li>Carry over factor, stiffness factor, distribution factor.</li> <li>Application of moment distribution method for various types of continuous beams subjected to concentrated loads and uniformly distributed load over entire span having same or different moment of inertia up to three spans and two unknown support moment only, SF and BM diagrams (Supports at same level)</li> <li>Introduction to portal frames – Types of portal frames (No problems shall be asked on portal frames).</li> </ul> Topic 6: Simple Frames Specific Objectives: <ul> <li>List different types of roof trusses.</li> <li>State conditions for redundant and non- redundant frames.</li> <li>List types of forces in different members.</li> </ul> Contents: <ul> <li>O 6</li> </ul>	Introduction, sign convention	08	16
<ul> <li>Application of moment distribution method for various types of continuous beams subjected to concentrated loads and uniformly distributed load over entire span having same or different moment of inertia up to three spans and two unknown support moment only, SF and BM diagrams (Supports at same level)</li> <li>Introduction to portal frames – Types of portal frames (No problems shall be asked on portal frames).</li> <li>Topic 6: Simple Frames</li> <li>Specific Objectives:         <ul> <li>List different types of roof trusses.</li> <li>State conditions for redundant and non- redundant frames.</li> <li>List types of forces in different members.</li> </ul> </li> <li>Contents:</li> <li>Simple Frames</li> </ul>	_		
continuous beams subjected to concentrated loads and uniformly distributed load over entire span having same or different moment of inertia up to three spans and two unknown support moment only, SF and BM diagrams (Supports at same level)  • Introduction to portal frames – Types of portal frames (No problems shall be asked on portal frames).  Topic 6: Simple Frames  Specific Objectives:  > List different types of roof trusses.  > State conditions for redundant and non- redundant frames.  > List types of forces in different members.  Contents:  Simple Frames	1		
distributed load over entire span having same or different moment of inertia up to three spans and two unknown support moment only, SF and BM diagrams (Supports at same level)  • Introduction to portal frames – Types of portal frames (No problems shall be asked on portal frames).  Topic 6: Simple Frames  Specific Objectives:  > List different types of roof trusses.  > State conditions for redundant and non- redundant frames.  > List types of forces in different members.  Contents:  Simple Frames	1.		
inertia up to three spans and two unknown support moment only, SF and BM diagrams (Supports at same level)  • Introduction to portal frames – Types of portal frames (No problems shall be asked on portal frames).  Topic 6: Simple Frames  Specific Objectives:  > List different types of roof trusses.  > State conditions for redundant and non- redundant frames.  > List types of forces in different members.  Contents:  Simple Frames	<u> </u>		
and BM diagrams (Supports at same level)  Introduction to portal frames – Types of portal frames (No problems shall be asked on portal frames).  Topic 6: Simple Frames  Specific Objectives:  List different types of roof trusses.  State conditions for redundant and non- redundant frames.  List types of forces in different members.  Contents:  Simple Frames	<u> </u>		
<ul> <li>Introduction to portal frames – Types of portal frames (No problems shall be asked on portal frames).</li> <li>Topic 6: Simple Frames</li> <li>Specific Objectives:         <ul> <li>List different types of roof trusses.</li> <li>State conditions for redundant and non- redundant frames.</li> <li>List types of forces in different members.</li> </ul> </li> <li>Contents:         <ul> <li>Simple Frames</li> </ul> </li> </ul>			
shall be asked on portal frames).  Topic 6: Simple Frames  Specific Objectives:  List different types of roof trusses.  State conditions for redundant and non- redundant frames.  List types of forces in different members.  Contents:  Simple Frames			
Topic 6: Simple Frames  Specific Objectives:  List different types of roof trusses.  State conditions for redundant and non- redundant frames.  List types of forces in different members.  Contents:  Simple Frames			
Specific Objectives:  > List different types of roof trusses.  > State conditions for redundant and non- redundant frames.  > List types of forces in different members.  Contents:  Simple Frames			
<ul> <li>➤ List different types of roof trusses.</li> <li>➤ State conditions for redundant and non- redundant frames.</li> <li>➤ List types of forces in different members.</li> <li>Contents:</li> </ul> Simple Frames			
<ul> <li>➤ List different types of roof trusses.</li> <li>➤ State conditions for redundant and non- redundant frames.</li> <li>➤ List types of forces in different members.</li> <li>Contents:</li> </ul> Simple Frames	Specific Objectives:		
<ul> <li>State conditions for redundant and non- redundant frames.</li> <li>List types of forces in different members.</li> <li>Contents:</li> <li>Simple Frames</li> </ul>	1 -		
➤ List types of forces in different members.  Contents:  Simple Frames		0.6	1.
Contents: Simple Frames	List types of forces in different members.	0.6	16
-	1		
-			
<ul> <li>Types of trusses (Simple, Fink, compound fink, French roof truss,</li> </ul>	Simple Frames		
	<ul> <li>Types of trusses (Simple, Fink, compound fink, French roof truss,</li> </ul>		

Total	48	100
<ul> <li>Graphical method of analysis of truss.</li> </ul>		
Method of sections.		
<ul> <li>Calculate forces in different members by using method of joints and</li> </ul>		
<ul> <li>Calculate support reactions for point loads at nodal points.</li> </ul>		
and Queen post roof truss)		
pratt roof truss, Howe roof truss, North light roof truss, King post		

# **Learning Resources:** Books:

Sr. No.	Author	Title	Publisher
01	S. B. Junnarkar	Mechanics of structures Volume-I,II	Charotar Publishing House, Anand
02	S. Ramanrutham	Theory of Structures	Dhanpatrai & Sons, Delhi
03	R. S. Khurmi	Theory of Structures	S.Chand Publications, Delhi
04	G.S. Pandit & S.P.Gupta	Theory of Structures	Tata Mcgraw Hill
05	West	Fundamentals of Structural Analysis	Wiley India

**Course Name: Civil Engineering Group** 

Course Code: CE/CS/CR/CV

**Semester**: Fourth

**Subject Title: Hydraulics** 

**Subject Code:** 

**Teaching and Examination Scheme:** 

Teaching Scheme			Examination Scheme					
TH	TU	PR	PAPER HRS	TH	PR	OR	TW	TOTAL
03		02	03	100	25#		25@	150

## **NOTE:**

- > Two tests each of 25 marks to be conducted as per the schedule given by MSBTE.
- > Total of tests marks for all theory subjects are to be converted out of 50 and to be entered in mark sheet under the head Sessional Work. (SW)

#### **Rationale:**

Hydraulics is a branch of engineering science which deals with behavior of liquids at rest as well as in motion. It forms the basis of core engineering subjects like Irrigation Engineering, Bridge Engineering and Inland water transport.

Problems in the field of water supply, irrigation, navigation can be solved by applying principles of Hydraulics.

Physical properties of water will be useful in the analysis of the flow of water through pipes, open channels.

The measurement of flow through pipe and open channel will be useful in the design of water supply system, design of irrigation channels and assessment of water charges for water supply and filed of irrigation.

The measurement of flow in open streams, flow over the spillways will be useful for regulation of flood discharge.

The empirical formulae developed in hydraulics are useful in solving engineering problems.

Thus this subject will help students in the hydraulic design of various civil engineering structures.

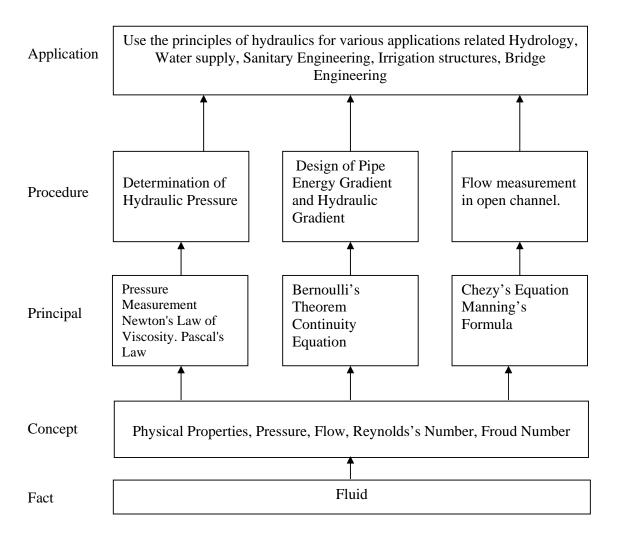
## **General Objectives:**

The students will able to:

- 1. Understand principles of pressure measuring devices and computation of hydrostatic pressure and center of pressure
- 2. Identify the types of fluid flow.
- 3. Estimate the loss of head for flow through pipes.
- 4. Estimate the diameter of pipes for different arrangements of pipes.
- 5. Design most economical channel section.

- 6. Estimate the discharge over weirs and notches.
- 7. Understand the velocity of flow in open streams as well as in pipes.
- 8. Decide horse power of pump and selection of pump.

## **Learning Structure:**



## Theory:

Topic and Contents	Hours	Marks
Topic 1: Properties of fluid		
Specific Objectives:		
Differentiate between fluids with solids		
> List properties of fluids		
Contents:		
<ul> <li>Definition of fluid, Fluid mechanics and Hydraulics, Hydrostatics, Hydrodynamics. Difference in behavior of liquid with solids,</li> <li>Application of hydraulics with respect to irrigation and environmental engineering.</li> <li>Physical properties of fluid and standard values of Mass density,</li> </ul>	04	08
Weight density, Specific volume, Specific gravity, Surface tension and Capillarity, Compressibility, Viscosity, Ideal and Real fluids. Newton's law of viscosity, simple numerical problems.		
Topic 2: Hydrostatic Pressure		
Specific Objectives:		
<ul><li>State principles, laws of hydrostatic pressure</li></ul>		
Compute total hydrostatic pressure and centre of pressure on		
different surfaces		
Contents:		
<ul> <li>Definition of pressure and its SI Unit. Hydrostatic pressure at a point in fluid, Pascal's law of fluid pressure. Variation of pressure in static liquid, Pressure diagram –concept and use.</li> <li>Total hydrostatic pressure and center of pressure-Determination of</li> </ul>	08	12
total pressure and center of pressure on vertical, inclined and horizontal plane surfaces in contact with liquid and horizontal plane surfaces in contact with liquid faces of dams, sides and bottom of water tanks sides and bottom of tanks containing two liquids.  Vertical surface in contact with liquid on either side. Numerical Problems on all cases above.		
Topic 3: Measurement of Liquid Pressure In Pipes		
Specific Objectives:		
State meaning of liquid pressure, pressure head		
> State principles and uses of different pressure measuring devices		
<ul> <li>Contents:         <ul> <li>Concept of pressure, pressure head and its unit, conversion of pressure head of one liquid into pressure head of other liquid.</li> <li>Devices for pressure measurements in pipe, principles and working of Piezometer, U-tube simple manometers, U-tube differential manometers, Inverted manometers. Numerical problems. on manometers</li> <li>Bourdon's pressure gauge – construction and principle of working.</li> </ul> </li> </ul>	04	12
Topic 4: Fundamentals of Fluid Flow		
Specific Objectives:		
> Identify type of flow		
> State the use of Reynolds number	06	12
<ul> <li>List the components of energy of liquid flow</li> </ul>		12
<ul> <li>Write the statement of Bernoulli's theorem as applied to flow of</li> </ul>		
liquid.		
	1	L

	-	
Contents:		
• Types of flow- Gravity flow, pressure flow.steady and unsteady flow,		
uniform and non- uniform flow, laminar and turbulent flow. Various		
combinations of above flows with practical examples.		
Reynolds number and its application. Stream line and equi-potential		
line. Flow net and its use.		
<ul> <li>Discharge and its unit, continuity equation for liquid flow.</li> </ul>		
• Energy of flowing liquid – datum head, velocity head, pressure head.		
Bernoulli's theorem- statement, assumptions, equation.Loss of		
energy and Bernoulli's modified equation.		
Numerical Problems on all above topics.		
Topic 5: Flow of Liquid Through Pipes		
Specific Objectives:		
List various losses in flow through pipes		
> Estimate loss of head for flow through pipes		
List various pipe arrangements and calculate diameter of pipe		
Contents:		
5.1 Loss of energy or loss of head in flow through pipe06		
<ul> <li>Loss of head due to friction- Darcy-Weisbach Equation.</li> </ul>		
<ul> <li>Moody's diagram and its use, common range of friction factor for</li> </ul>		
different types of pipe materials.		
<ul> <li>Minor loss of head in flow through pipe- loss of head due to sudden</li> </ul>	08	16
contraction, sudden expansion, entrance and exit losses. Losses in		10
various pipe fittings.		
5.2 Different Pipes arrangements and hydraulic gradient		
line10		
Flow through pipes in series and parallel pipes.		
• Syphon pipe.		
Equivalent pipe- Dupit's equition.		
Hydraulic Gradient Line and Energy Gradient Line		
Water Hammer- concept, causes, effects and remedial measures.		
<ul> <li>Use of Nomograms for design of pipe.</li> </ul>		
Numerical Problems on above topics.		
Topic 6: Flow Through Open Channel		
Specific Objectives:		
> Work out discharge through open channel		
Design most economical section of channel		
Contents:		
6.1 Open channel flow04		
Definitions of open channel flow.		
<ul> <li>Types of channels- artificial and natural. Different shapes of</li> </ul>		
artificial channels. Geometrical properties of channel sections-wetted	07	16
area, wetted perimeter, hydraulic radius, hydraulic mean depth.		
<ul> <li>Types of flow in open channel- steady, unsteady and uniform, non-</li> </ul>		
uniform flow.		
6.2 Determination of discharge through open channel08		
Chezy's equation and Manning's equation.		
Most economical channel sections- conditions for most economical		
rectangular and trapezoidal channel sections.		
6.3 Hydraulic Jump04		

Froud's number and its significance.		
Hydraulic Jump, its occurrence in field, use .		
Numerical Problems.on above all topics		
Topic 7: Flow Measurement Techniques		
Specific Objectives:		
Understand principles and working of flow measuring devices		
Determine discharge through pipes and open streams		
Contents:		
7.1 Discharge measuring devices for pipes		
<ul> <li>Venturimeter- component parts, its working, determination of</li> </ul>		
discharge through venturimeter.		
• Flow through orifice-Definition, use, types. Hydraulic Coefficients of	f	
orifice $(C_d, C_c, C_v)$ , relation between them and their determination,	07	16
Discharge through small sharp edged circular orifice.		
7.2 Discharge measuring devices for open channel08		
<ul> <li>Notches –Types- Rectangular, 'V', Trapezoidal notches.</li> </ul>		
Expression for discharge.		
<ul> <li>Weirs- Types, discharge over rectangular sharp crested weir.</li> </ul>		
Velocity area method of discharge measurement		
<ul> <li>Velocity measuring devices-floats, pitot tube, Current meter.</li> </ul>		
Study and use of water meter.		
Numerical Problemson all above topics		
Topic 8: Pumps and Turbines		
Specific Objectives:		
Identify various types of pumps and their uses in different		
situations		
<ul><li>Calculate power for pump</li></ul>		
Contents:		
<ul> <li>Pumps- Definition and types.</li> </ul>		
<ul> <li>Suction head, delivery head, static head and manometric head of</li> </ul>	04	08
Pump. Computation of power required for pump. numerical		
problems.		
Centrifugal pump, Reciprocating pump, Submersible pump and Jet		
pump- component parts and their function, principle of working.		
Selection and choice of pump.		
Turbine- Types-impulse and reaction, components and their		
functions, working, selection.		
Tota	d 48	100

## **Practicals:**

Skills to be developed

**Intellectual Skills:** 1) Interpret test results

2) Calculate parameters

3) Interpret graphs

**Motor Skills:** 1) Observe and measure different parameters and record accurately

- 2) Operate the equipments
- 3) Handle various apparatus
- 4) Draw graphs

## **List of Practicals:**

## Part A

1. A) Measurement of pressure and pressure head by – Piezometer, simple U-tube

manometer.

- B) Measurement of pressure difference by- U-tube differential manometer.
- C) Demonstration of Bourdon's tube gauge
- 2. Verify Bernoulli's theorem.
- 3. Reynolds experiment to determine the type of flow
- 4. Determine coefficient of friction for given pipes.
- 5. Determine Minor losses in pipes.
- 6. Determine coefficient of discharge for given venturimeter.
- 7. Determine coefficient of discharge for given rectangular notch and V-notch.
- 8. Determine hydraulic coefficients for sharp edged orifice.

## Part B (Demonstration)

1. Study of Moody's diagram, study of Nomo- grams for pipe design.

(Explain Moody's diagram and students will use given data to find out coefficient of discharge).

(Explain nomograms for pipe design and students will design pipe diameter).

2. Demonstration and use of Pitot tube and Current meter.

(Explain construction, working and use of Pitot tube and Current meter).

3. Study and use of water meter.

(Explain construction working and application of water meter).

4. A) Study of model of centrifugal and reciprocating pump.

(Explain construction working and selection of suitable pumps with the help of model or chart of centrifugal and reciprocating pump).

B) Use of catalogs from manufactures for selection of pump for designed discharge and head.

(Students will collect catalogues of pumps from manufacturers or dealers. Teacher will explain procedure for selection of pump for designed discharge and head with the help of such catalogues)

5. Demonstration of Hydraulic Jump.

(Explain concept of hydraulic jump with the help of model or chart).

## **Learning Resources:**

### 1. Books:

Sr. No.	Author	Title	Publisher
01	Dr.P.N.Modi Dr.S.M.Seth	Hydraulics & Fluid Mechanics	Standard Book House, Dehli
02	Dr,R.K.Bansal	Fluid Mechanics & Hydraulic Mechanics	Laxmi Publication New Delhi
03	R.S.Khurmi	A Text Book of Hydraulics, Fluid Mechanics, Hydraulic Machines	S.Chand & Company Ltd. New Delhi
04	S. Ramamurtam	Hydraulics & Fluid Mechanics	Dhanpat Rai & Sons, Delhi
05	S.K.Likhi	Hydraulic Laboratory Manual	T.T.T.I.Chandhigrah

#### 2. Models and Charts etc.:

Model of pumps, hydraulic jump and pipe fittings.

## **3. Websites:** 1) www.howstuffworks.com

Course Name : Civil Engineering Group

Course Code: CE/CS/CR/CV

**Semester** : Second

**Subject Title: Geo Technical Engineering** 

**Subject Code:** 

**Teaching and Examination Scheme** 

Teaching Scheme			Examination Scheme					
TH	TU	PR	PAPER HRS	TH	PR	OR	TW	TOTAL
03		02	03	100			25@	125

#### **NOTE:**

- > Two tests each of 25 marks to be conducted as per the schedule given by MSBTE.
- > Total of tests marks for all theory subjects are to be converted out of 50 and to be entered in mark sheet under the head Sessional Work. (SW)

#### **Rationale:**

Geotechnical engineering is the important for every structure, since all structures rest on soil. The stability of these structures depends upon behavior of soil and bearing capacity of soil to carry loads under different loading conditions. Formation of soil and rocks, defects in rocks, soil behavior, and soil as an engineering material are essential parameter to an engineer. The design of foundation of buildings, dams, towers, embankments, roads, railways, retaining walls, bridges is mainly governed by these above stated parameters.

The content of this subject are also useful in designing basement, underground tank and underwater structures. Knowledge of geology, soil characteristics, and stress distribution under loading on soil, bearing capacity of soil is also useful to every engineer in the design, execution and stability analysis of structures.

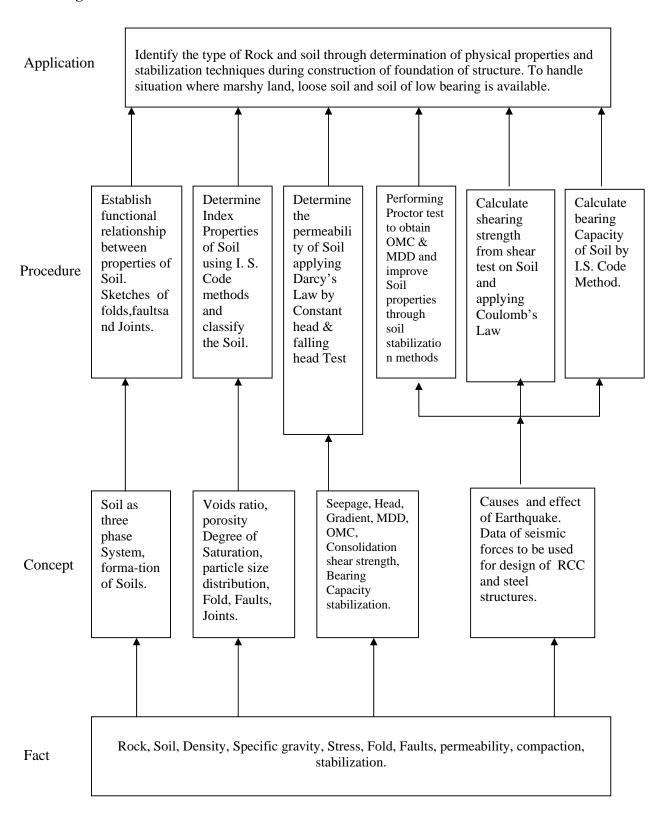
#### **General Objectives:**

#### Students will be able to

- 1) Know types of rocks and their formation, ground water table, detail investigation, mineralogy, earthquake forces and their effects.
- 2) Understand the structure and sub soil strata of earth.
- 3) Understand the causes and effects of earth quake
- 4) Understand soil properties and interpretation of results of test on soil.
- 5) Understand the suitability of foundation based on soil condition at site.
- 6) Know importance of shear strength, bearing capacity, stability of slopes and techniques of stabilization of soil.

'G' Scheme

## **Learning Structure**:



## Theory:

	Торіс	Hours	Marks
Topic	1: General geology, mineralogy and petrology.		
Specif	ic Objectives:		
	State purpose of geology in civil engineering.		
	Describe different structure and composition of earth.		
Conto	ents:		
•	Introduction of geology, different branches of geology, importance of	04	08
	geology for civil engineering structure and composition of earth.	04	00
	Introduction to mineralogy, physical properties of minerals depending		
	on light and state of aggregation.		
•	Introduction of petrology, definition of a rock, classification based on		
	their genesis (mode of origin), formation, classification and		
	engineering uses of igneous, sedimentary and metamorphic rocks.		
_	2: Structural Geology		
-	ic Objectives:		
	State the meaning of different terms related to structural geology.		
	State causes and condition of formation of fold, fault and joints.	02	08
Conte		02	00
•	StructuralGeology: Definition, importance, Outcrop, dip, strike, folds-		
	Definition, parts and types, Joints- Definition and classification, Faults-		
	Definition, parts and Types		
_	3: Physical Geology.		
_	ic Objectives:		
	State the effect of weathering on rocks.		
	Describe the Earth movement and Volcanism.		
Conte			
•	Introduction of Physical geology, weathering-Definition, Types. Soil-	06	14
	Definition, formation of soil, classification of soils.		
•	Earthquakes-Definition, Terminology-focus, Epicenter, Intensity,		
	Seismograph, Isoseismic lines. Classification of Earthquakes based on		
	focus, origin, Richter's scale. Causes and effect of earthquakes. Record		
	of earthquake, seismic waves Indian earthquakes, earthquake resistant		
Tonio	structures 4: Overview Geotechnical Engineering		
_	ic Objectives:		
Specin			
	Describe field application of Geo-technical Engineering.		
	Describe field application of Geo technical Engineering.		
•	IS definition of soil, Importance of soil in Civil Engineering as	02	06
	construction material in Civil Engineering Structures, as foundation	02	00
	bed for structures		
•	Field application of geotechnical engineering for foundation design,		
	pavement design, design of earth retaining structures, design of earthen		
	dams, salient features of earthen dam in Maharashtra and India.		
Topic	s 5: Physical Properties of Soil		
_	ic Objectives:		
_	State the different physical properties of Soil.	12	24
	Classify the soil as per IS classification.		1
Conte			
		i	i

5.1 Call Daniel 2 (0.3.6.1.)		1
<ul> <li>5.1 Soil Properties</li></ul>		
submerged unit weight, determination of bulk unit weight and dry unit weight by core cutter method and sand replacement method as per IS code, specific gravity, determination of specific gravity by pycnometer.		
5.2 Consistency Limits of Soil (8 Marks)		
<ul> <li>Consistency of soil, stages of consistency, Atterberg's limits of consistency viz. Liquid limit, plastic limit and shrinkage limit, plasticity index, determination of liquid limit, plastic limit and shrinkage limit as per IS code.</li> </ul>		
5.3 Grading of Soils (8 Marks)		
<ul> <li>Particle size distribution, mechanical sieve analysis as per IS code particle size distribution curve, effective diameter of soil, Uniformity coefficient and coefficient of curvature, well graded and uniformly graded soils, particle size. classification of soils, I.S. classification of soil.</li> </ul>		
Topics 6: Permeability and Shear Strength of Soil.		
Specific Objectives:  > State the factors affecting the permeability of soil.		
Describe the shear failure of cohesive and Non-cohesive soil.		
Contents:		
<ul> <li>Definition of permeability, Darcy's law of permeability, coefficient of permeability, factors affecting permeability, determination of coefficient of permeability by constant head and falling head permeability tests, simple problems to determine coefficient of permeability. Seepage through earthen structures, seepage velocity, seepage pressure, phreatic line, flow lines, application of flow net,(No numerical problems.)</li> <li>Shear failure of soil, field situation of shear failure, concept of shear strength of soil, components of shearing resistance of soil – cohesion, internal friction. Mohr-coulomb failure theory, Strength envelope, strength Equation for purely cohesive and cohesion less soils. Direct shear test and vane shear test –laboratory methods.</li> </ul>	06	16
Topics 7: Bearing Capacity, Compaction and Stabilization of Soil		
Specific Objectives:  > Describe the procedure of test for Bearing Capacity of soil.		
<ul> <li>Describe the procedure of test for Bearing Capacity of soil.</li> <li>State the necessity of compaction and stabilization of soil.</li> </ul>		
-		
<ul> <li>Contents:</li> <li>7.1 Bearing capacity and theory of earth pressure (12 Marks)</li> <li>Concept of bearing capacity, ultimate bearing capacity, safe bearing capacity and allowable bearing pressure, Introduction to Terzaghi's analysis and assumptions made effect of water table on bearing capacity.</li> <li>Field methods for determination of bearing capacity – Plate load test and standard penetration test. Test procedures as Per IS: 1888 &amp; IS: 2131.</li> </ul>	16	24
Definition of earth pressure, active earth pressure and passive earth		

#### **Practicals:**

## Skills to be developed:

#### **Intellectual Skills:**

- 1. Identify type of rocks and mineral.
- 2. Identify properties of soil.
- 3. Interpret test results.
- 4. Understand IS procedure of testing.

## **Motor Skills:**

- 1. Measure the quantities accurately.
- 2. Handle the instruments carefully.

#### **List of Practicals:-**

- 1. Determination of water content of given soil sample by oven drying method as per IS Code and determination of specific gravity of soil by pycnometer method.
- 2. Determination of bulk unit weight dry unit weight of soil in field by core cutter method / Sand replacement method as per IS Code.
- 3. Determination of Liquid limit and Plastic limit of given soil sample as per IS Code.
- 4. Determination of grain size distribution of given soil sample by mechanical sieve Analysis as per IS Code.
- 5. Determination of coefficient of permeability by constant head test/ falling head test.
- 6. Determination of shear strength of soil using direct shear test/ Vane shear test
- 7. Determination of MDD & OMC by standard proctor test on given soil sample as per IS Code.

- 8. Determination of shear strength of soil using unconfined compressive strength test / tri-axial shear test.
- 9. Identification of Minerals and different rocks in Hand Specimen.
- 10. To Prepare chart of different Minerals Families with their physical properties.

## **Learning Resources:**

## 1. Books:

Sr. No.	Author	Title	Publisher
1	M.T. Maruthesha	A text book of applied	New age International
1	reddy.	Engineering Geology.	Publishers
2	Dr.R.B.Gupte	A text book of Engineering	Pune Vidyarthi Griha
	DI.K.B.Gupte	Geology.	Prakashan.
3.	Prof.T.N.Ramamurthy	Geotechnical Engineering(Soil	S Chand and Company
٥.	& Prof.T.G.Sitharam	Mechanics)	LTD.
4	Dr.B.C.Punmia	Soil Mechanics and	Standard Book House,
4	DI.D.C.Fuiillia	Foundation Engineering	New Delhi.

## 2. IS, BIS and International Codes:

- 1. Is 2809-1972-Glossary of Terms and Symbols Relating To Soil Engineering?
- 2. Is 4410-Part Vii-1968-Engineering Geology
- 3. Is 1892-1979-Code oOf Practice For Sub Surface Investigation of Foundation
- 4. Is 2132-1986-Code of Practice For Thin Walled Tube Sampling
- 5. Is 2720-Test For Soil Part 1-1983 To Part 29

## 3. Websites:

www.totalgte.com, www.igs.org.in, www.gsi.gov.in, www.igsjournal.org, www.geology.com

**Course Name: Civil Engineering Group** 

Course Code: CE/CS/CR/CV

**Semester** : Fourth

**Subject Title : Computer Aided Drawing** 

**Subject Code:** 

## **Teaching and Examination Scheme:**

Teac	hing Scl	neme	Examination Scheme					
TH	TU	PR	PAPER HRS	TH	PR	OR	TW	TOTAL
		04					50@	50

#### **Rationale:**

Drawing is a language of engineers and in the era computers, engineers prepare most accurate and descent presentation of plans to satisfy the clients. It has become the practice to prepare the drawing with the help of computer. This not only saves time, but also provides scope for immediate improvements, changes in the drawings. From the aesthetic point of view also the drawings give better presentations. Therefore, use of computer software's (Auto Cad, Felix Cad, Auto Civil) will enable Civil Engineers to prepare quality drawing in shortest possible time. Hence, it becomes mandatory for the students of Diploma in Civil Engineering to possess drafting skills with the help of software.

#### **General Objectives:**

The students will be able to –

- 1) Use different CAD commands for drawing
- 2) Prepare line plans with CAD Software
- 3) Prepare Submission drawing/ working drawing of buildings.

## To develop following skills:

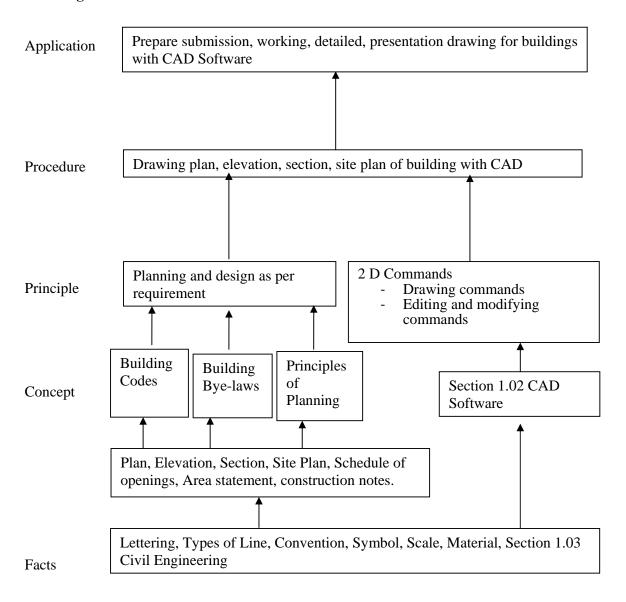
#### **Intellectual Skills:**

- Read and interpret building drawing
- Plan residential and public building as per requirement

### **Motor Skills:**

- Prepare line plan for residential and public building
- Draw developed plan, elevation, section, site plan, foundation plan,
- Prepare schedule of openings, area statement

## **Learning Structure:**



## **Theory:**

Topic and Contents	Hours
Topic 1. FUNDAMENTAL OF CAD	
<ul> <li>CAD Software – Meaning, various CAD software's available in market, Advantages of CAD</li> <li>Starting up of Cad, CAD Window, Toolbar, Drop down menu, Drop down menu, Introduction of starting Auto Cad Screen.</li> <li>CAD fundamental, coordinate system in CAD. Absolute, Relative, Polar, Spherical, Cylindrical coordinate system, filters, Use of function key in AUTOCAD.</li> </ul>	08
Topic 2. CAD COMMANDS	
<ul> <li>WCS icon, UCS icon, coordinates, drawing limits, grid, snap, ortho features</li> <li>Drawing commands- line circle, arc, polyline, multiline, construction line, sp line, ellipse, polygon, rectangle, table, block, text.</li> <li>Editing commands – copy, move, offset, fillet, chamfer, trim, stretch, lengthen, extend, rotate, mirror, array etc.</li> <li>Working with hatches, fills, dimensioning, text etc.</li> <li>Important commands in insert menu, format menu, tools and dimensions.</li> </ul>	16
Topic3. SUBMISSION AND WORKING DRAWING	
Preparation of line plan, detailed plan, developed plan, section, site plan, area statement	36
Procedure for printing drawings.	
Topic 4. INTRODUCTION TO 3D DRAWING	0.4
Ductiminary commands required for 2D	04
Preliminary commands required for 3D.  Total	64

## LIST OF PRACTICALS (TERM WORK) / ASSIGNMENTS:

Submission print on A 4 size paper

# (Print on A 4 size paper: Developed Plan, Elevation and Section on one page and remaining drawing on other page)

# (Print on A 4 size paper: Developed Plan, Elevation and Section on one page and remaining drawing on other page)

7. Submission of soft copy of above drawing files on CD and Hard copy on A4 size paper...... 4 Hrs.

## **List of Equipment**

S.No	Name of Equipments	Quantity
1	Personal Computer's with latest version, TFT monitor 17 inches and Window based operating system with networking	20
2	Printer	02
3	Software's : AUTOCAD	01 for 20 users

## **Learning Resources:**

#### 1. Books:

Sr. No.	Title	Author	Publisher
1	AUTOCAD	David Frey	BPB Publication New Delhi
2	Introduction To Auto Cad 2012	Nighat Yasmin	SDC Publication.
3	AUTOCAD	Shyam & Titkoo	
4	Auto Cad 2010 Instructor	James Leach	Tata McGraw Hill
5	Auto CAD and its Applications- Basics 2010	Terence M. Shumaker David A. Madsen David P. Madsen	Goodheart- Willcox (Duplicate of GOODW)

### 2. CDs, PPTs Etc.:

SOFTWARE REQUIRED: Latest version of Auto-CAD, Build master, interior Designer, 3D- Max Studio.

3. Websites: www.zwsoft.com/cad

w.e.f Academic Year 2012-13 'G' Scheme

**Course Name: Civil Engineering Group** 

Course Code: CE/CS/CR/CV

**Semester**: Fourth

**Subject Title: Professional Practices-II** 

**Subject Code:** 

**Teaching and Examination Scheme:** 

Teaching Scheme			Examination Scheme						
TH	TU	PR	PAPER HRS	TH	PR	OR	TW	TOTAL	
		03					50@	50	

## **Rationale:**

#### Rationale:-

Most of the diploma holders join industries. Due to globalization and competition in the industrial and service sectors the selection for the job is based on campus interviews or competitive tests.

While selecting candidates a normal practice adopted is to see general confidence, attitude and ability to communicate and attitude, in addition to basic technological concepts.

The purpose of introducing professional practices is to provide opportunity to student to undergo activities which will enable them to develop confidence. Industrial visits, expert lectures, seminars on technical topics and group discussion are planned in a semester so that there will be increased participation of students in learning process.

## **Practicals:**

#### **Objective:**

## To develop the following Skills:

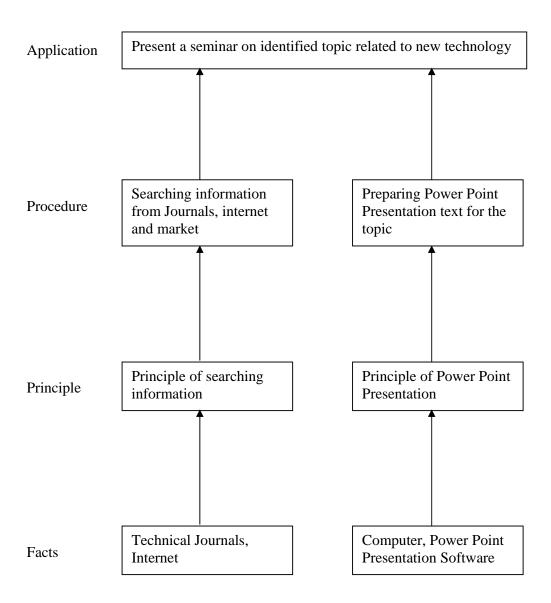
### **Intellectual Skills**

- 1. Understand construction of different Civil Engineering works through visits.
- 2. Understand the techniques of collecting different data.
- 3. Understand the Presentation for giving the seminar.

## **Motor Skills**

- 1. Write report on various field visits to the construction sites.
- 2. Present the seminar.

## **Learning Structure:**



## **Activities**

Activity No.	Content	Hours				
1100	Field Visits:					
	Structured industrial visits be arranged and report of the same should be					
	submitted by the individual student, to form a part of the term work. The					
	industrial visits may be arranged in the following areas / industries (Any					
	Three)					
	i) Bridges under construction					
1	ii) Tunnel site visit					
	, ,					
	iii) Railway Station					
	iv) Construction of basement / retaining wall /pile foundation					
	v) Public building under construction					
	vi) Airport / Docks and Harbour					
	vii) Visit to different construction Exhibitions					
	Expert Lectures:					
	Lectures by Professional persons / Industrial Expert / Entrepreneur Seminars					
	based on information search, expert lectures to be organized from <b>any two</b>					
	of the following areas:					
	i) Construction of Flyovers : Special Features					
2	ii) Ready Mix Concrete	06				
	iii) Safety in Construction					
	iv) Latest Trends in Construction activities like Water Proofing,					
	Centering, Cladding, Plumbing					
	v) Software for Drafting					
	vi) Any other subject related to Civil Engineering					
	Data Collection:					
	Information search can be done through manufacturers, catalogue, internet,					
	magazines, books etc. and a submit a report (any three)					
	i) Collection and reading of drawings of buildings from architect /					
	Practicing engineers and listing of various features from the					
	drawings.					
3	ii) Market survey for pumps, pipes and peripherals required for multi	08				
	storied buildings.					
	iii) Non conventional energy sources with focus on solar energy					
	iv) Elevators - Installation and Maintenance					
	v) Market survey for Advanced Construction material with respect					
	to Quality, Rate and application					
	vi) Modern products of Non-Conventional Energy like solar cooker,					
	solar lamp, solar water heater, solar distillation					
	Seminar:					
	Seminar topic should be related to the subject of fourth semester. Each					
	student shall submit a report of at least 10 pages and deliver a seminar					
	(Presentation time - 10 minutes) (Any one topic)					
	Seminar topics may be from areas:					
4	i) Geology	10				
·	ii) Soil Mechanics					
	iii) Transportation Engineering					
	iv) Surveying and Advance Surveying					
	v) Environmental Science.					
	,					
	vi) Building Construction	<u> </u>				

Activity No.	Content	Hours			
	vii) Materials for construction				
	Mini Project / Activities: (any one)				
	i) Mix design of concrete.				
	ii) Preparing two dimensional submissions drawing of residential				
	building using CAD.				
	iii) Soil Investigation at a site to find out the Bearing capacity				
	iv) A week program on Construction site and prepare a detail				
	report				
5	v) Student shall collect the information by visiting Electrical /	12			
	Electronics Engineering dept. about the material required for				
	wiring and switches - lamps, fans, boards their materials and				
	capacities, systems of wiring and material used, control switches,				
	fuse, etc.				
	vi) Student shall collect the information by visiting Mechanical				
	Engineering department and study the mechanical devices like				
	pumps				
	Total	48			

List of assignments to be done by each student as term work (Group of 5-6 students shall be prepared and each group shall be given different activity.

#### 1. Field Visit:

Industrial visit to be arranged for class/batch. Students are expected to observe and collect data. Finally prepare a visit report. Report of three industrial visits,

## 2. Expert Lectures:

Expert lecture to be arranged at institute for the class. Student should attend and prepare the keynote of it as a part of term work. Report of two expert Lecture

#### 3. Data Collection:

Students are expected to collect data from various sources under the guidance of faculty member and submit the report for the term work. Data collection report on two topics.

## 4. **Seminar**:

Each student should select the topic of his own interest from the list and prepare and present the seminar on it and submit the hard copy as a term work.

#### 5. Mini Project:

Form a group of 4 to 5 students. Each group shall select a topic from the given list. Submit a report of 8-10 pages with sketches, photographs, diagrams, statements etc. as a part of term work.

## **Learning Resources:**

Reference Book, Journal, Exhibitions, Seminar Papers.

Web sites: On Google search refer various sites on

- 1. How to write a report
- 2. How to prepare seminar
- 3. Effective Listening.